arm

Arm Holdings plc SoftBank Investor Briefing

Jason Child,

Executive Vice President and Chief Financial Officer

May 2024

Nomenclature difference between Arm and SoftBank Group



Fiscal year ending March 31, 2024

FY2023 FYE24

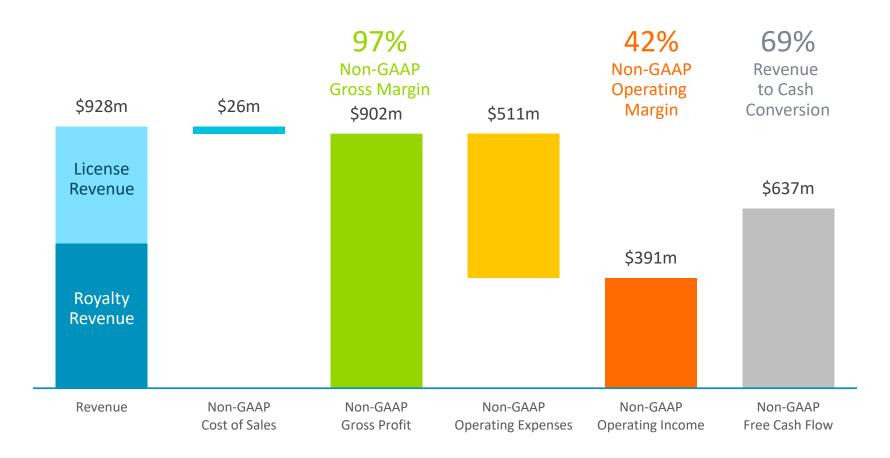




Fiscal year ending March 31, 2024



Q4 FYE24: From Revenues to Profits to Cash



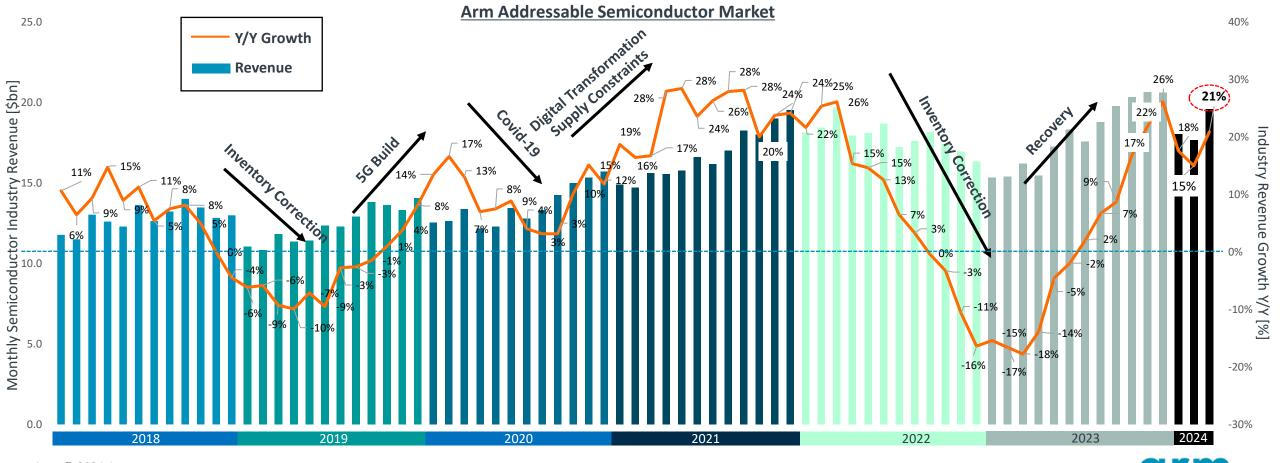
Notes:

- 1. Depreciation and amortisation for Q4 FYE24 was \$38m
- 2. Non-GAAP Operating Income and Free Cash Flow are non-GAAP metrics. Please see the end of this presentation for a reconciliation of each to the most directly comparable GAAP metric
- 3. Free Cash Flow includes \$573m change in working capital benefit that is primarily related to cash held for payroll taxes expected to be paid in Q1 FYE25.



Semiconductor industry recovered after inventory correction

- + Semiconductor industry has recovered from the 2022 inventory correction, now seeing normal seasonality
- + Industry demand driven by AI and consumer. Automotive and industrial electronics seeing some weakness.
- + Q4 smartphone sales up 7.8% year on year





All major hyperscalers and NVIDIA have built Arm-based chips






Alibaba Yitian 710
128 Neoverse-N2 cores
Armv9 based





Amazon Graviton4
96 Neoverse-V2 cores
Armv9 based





Google Axion
Neoverse-V2 cores
Armv9 based






Microsoft Cobalt 100
128 Neoverse-N2 cores
Armv9 & CSS based

ORACLE



Ampere Altra One
192 Neoverse-N1 cores
Armv8 based





NVIDIA Grace Blackwell
72 Neoverse-V2 cores
Armv9 based



All major hyperscalers and NVIDIA have built Arm-based chips





Alibaba Yitian 710

50%

less energy






Amazon Graviton4

60%

less energy





Google Axion

60%

less energy





Microsoft Cobalt 100

40%

more performance

ORACLE




Ampere Altra One

60%

less energy





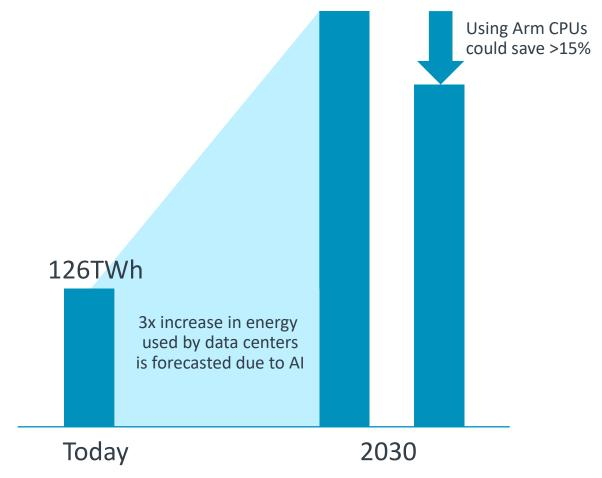
NVIDIA Grace Blackwell

95%

less energy

Energy efficiency is a requirement if AI is to become reality







Guidance

- + Arm has good visibility of its licensing pipeline although timing, deal size, etc. can change
- + Royalty revenue can be influenced by industry wide trends, inventory corrections, changes in market share, changes in chip ASPs, and changes to Arm's royalty rate.

	Q1 FYE 25	FYE 25
Revenue	\$875m - \$925m	\$3,800m - \$4,100m
Non-GAAP Operating Expense	~\$475m	~\$2,050m
Non-GAAP fully diluted earnings per share	\$0.32 - \$0.36	\$1.45 - \$1.65



