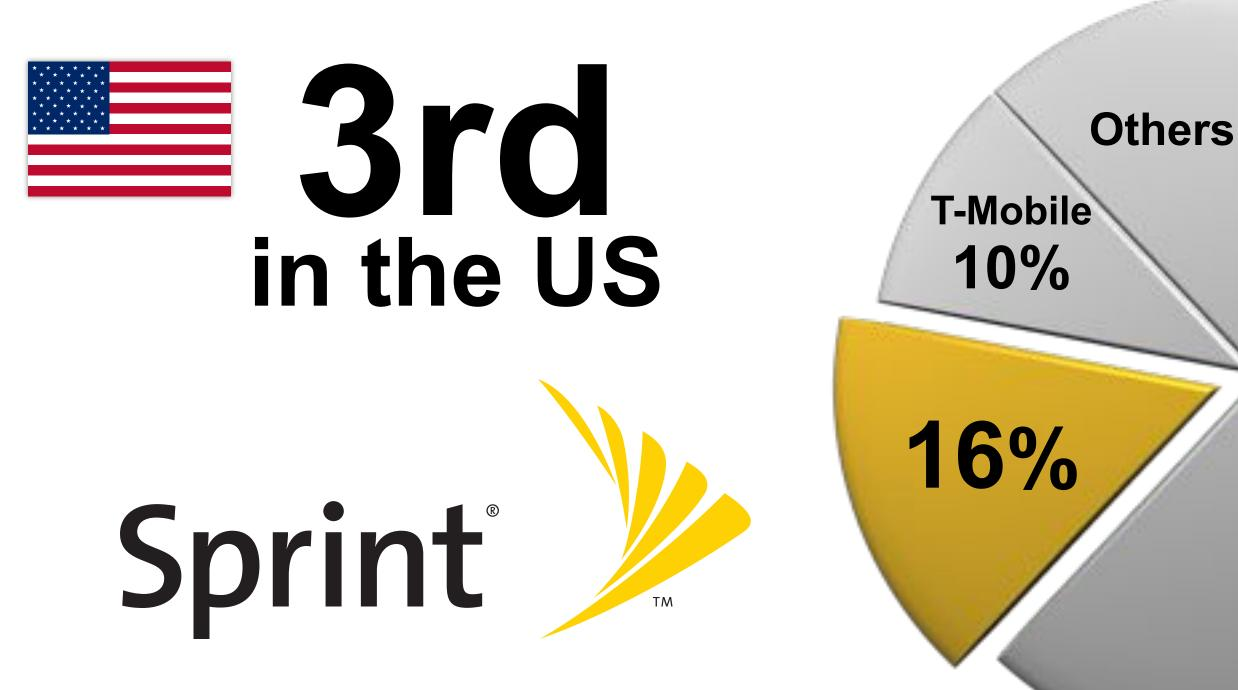


SoftBank / Sprint Strategic Partnership

Masayoshi Son

Chairman & CEO SOFTBANK CORP. October 15, 2012





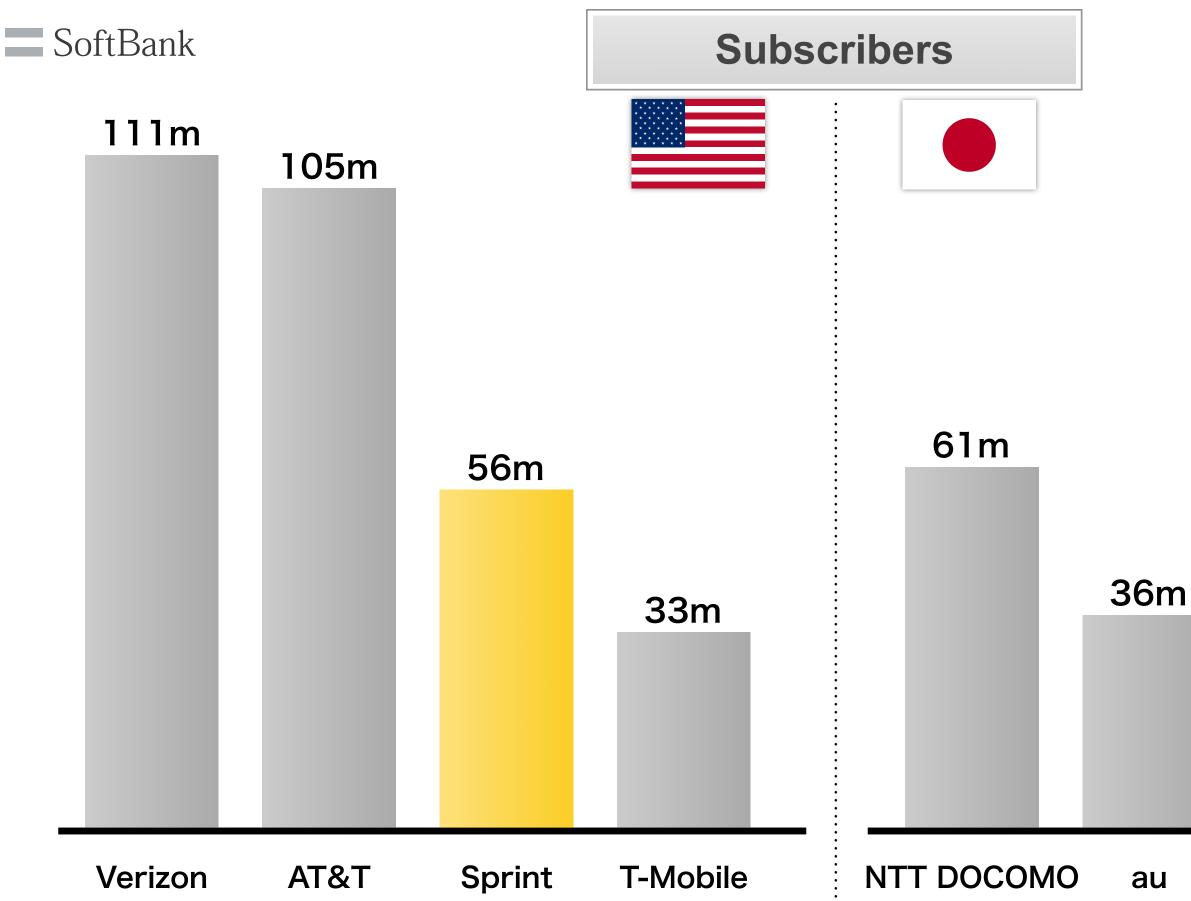
*Source: Wireless Intelligence (June 30, 2012)





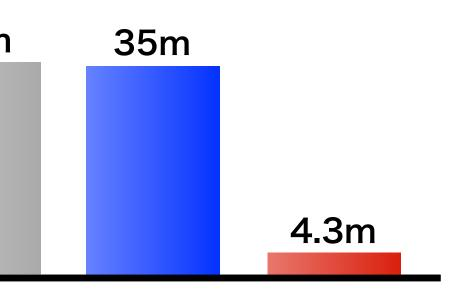
Verizon **32%**

AT&T 30%



*Source: Created by SOFTBANK CORP. based on data from Wireless Intelligence, TCA and respective companies' publicly available information. SOFTBANK data includes WILLCOM data. SOFTBANK is WILLCOM's sponsor in connection with WILLCOM's rehabilitation under Japan's Corporate Rehabilitation Act, and holds a 100% economic interest in WILLCOM. Data for US: End of June 2012, Data for Japan: End of September 2012 * Pro forma

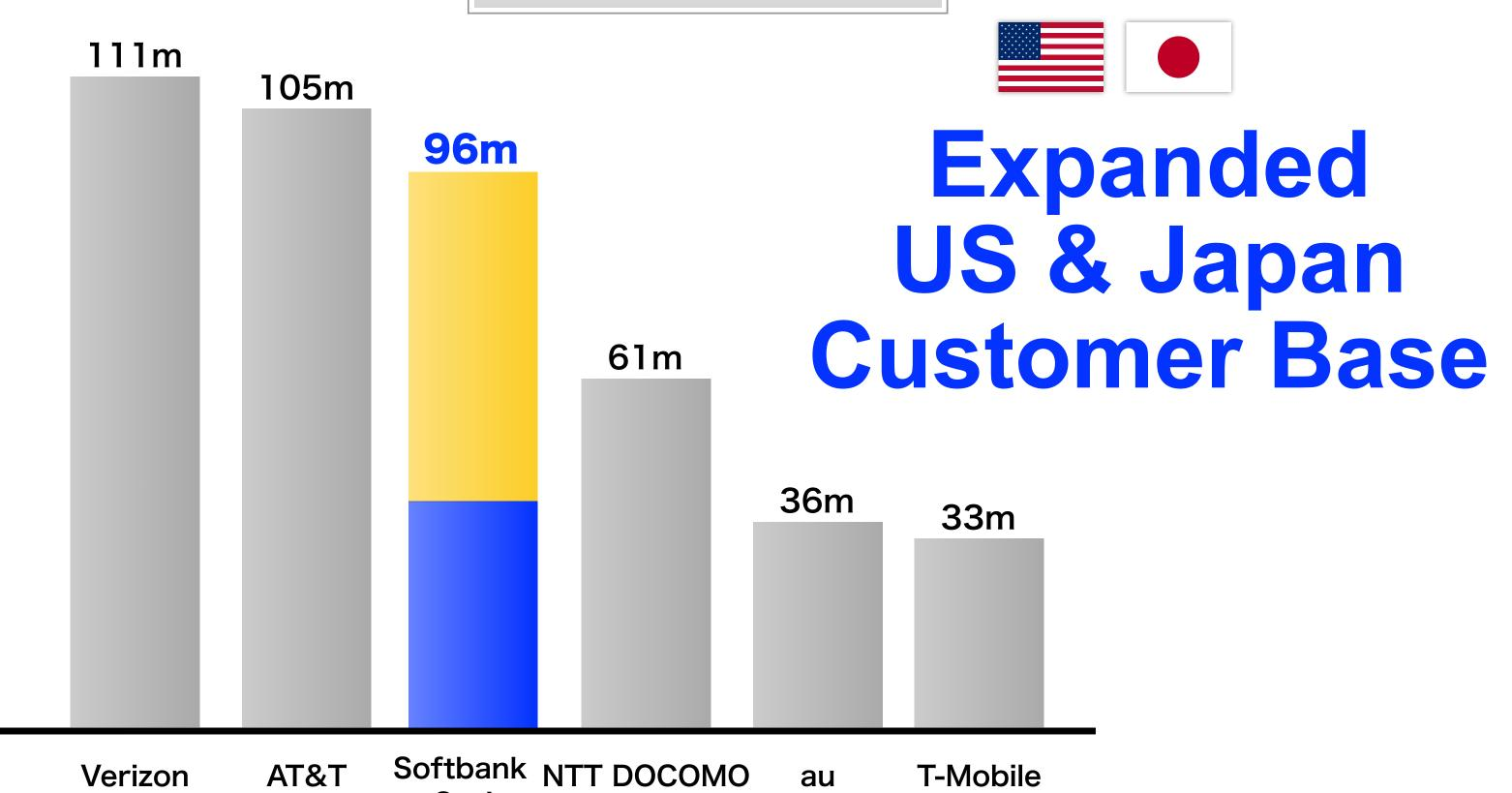




Softbank EMOBILE



Subscribers

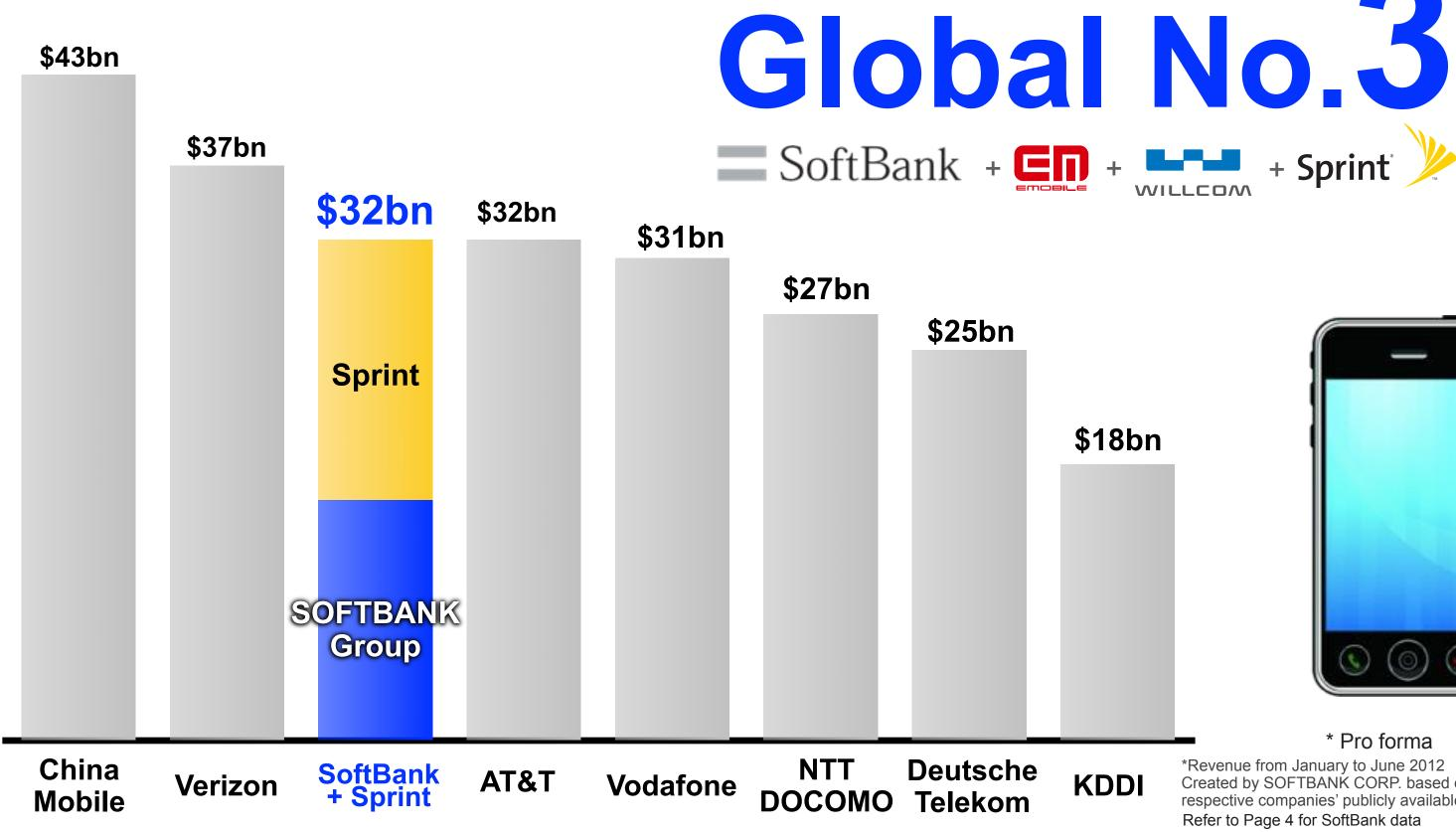


+ Sprint *Source: Created by SOFTBANK CORP. based on data from Wireless Intelligence, TCA and respective companies' publicly available information. Refer to Page 4 for SoftBank data. Data for US: End of June 2012, Data for Japan: End of September 2012 * Pro forma





Mobile Revenue (January - June)









* Pro forma

*Revenue from January to June 2012 Created by SOFTBANK CORP. based on respective companies' publicly available information. Refer to Page 4 for SoftBank data



Transaction Overview





Expected Ownership Structure

Current Sprint SoftBank **Equity Holders** 70% 30% Sprint **Consolidated Subsidiary**



* fully-diluted Sprint shares



Transaction Outline

Summary

Acquire 70% of fully-diluted Sprint shares

Amount

- Acquisition of existing shares: \$12.1bn (JPY 946.9bn)
- New shares





\$8.0bn (JPY 624.0bn)

\$20.1bn (JPY 1,570.9bn)

*Refer to the October 15, 2012 press release for details.



Share Acquisition

New Shares (\$5.25/share) Existing Shares (\$7.30/share)

\$8.0bn (JPY 624.0bn)

Acquisition of existing shares

\$12.1bn (JPY 946.9bn)

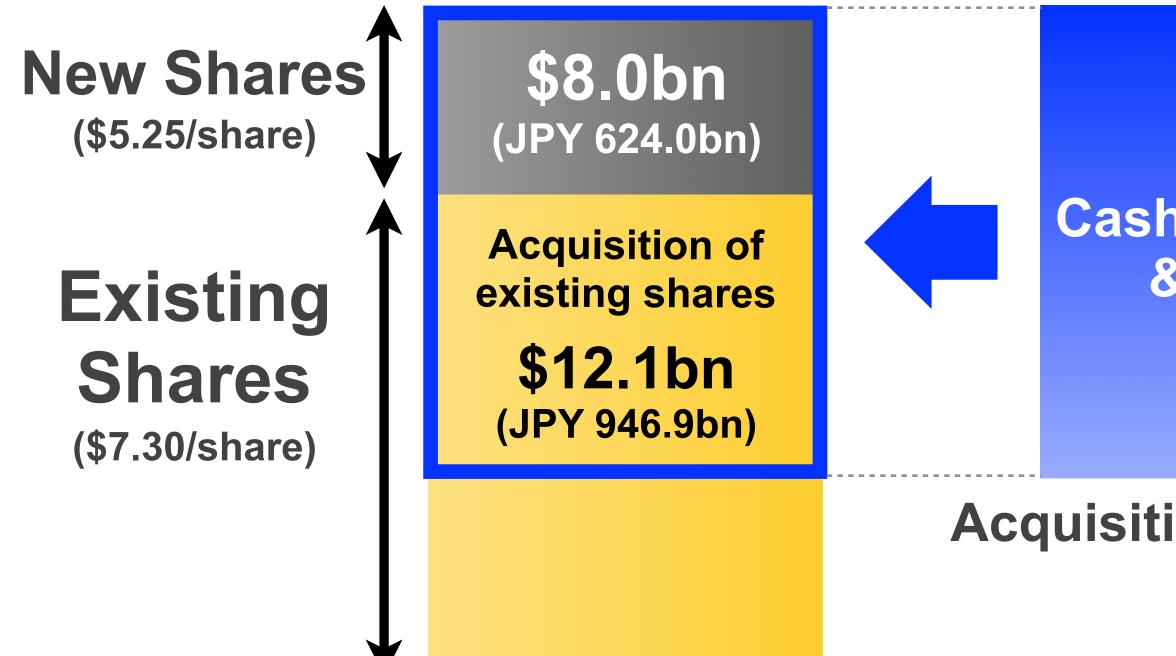




\$20.1bn (JPY 1,570.9_{bn}) (70% of fully-diluted shares)



Share Acquisition







Cash on Hand & Debt

Acquisition Financing



To SoftBank Shareholders

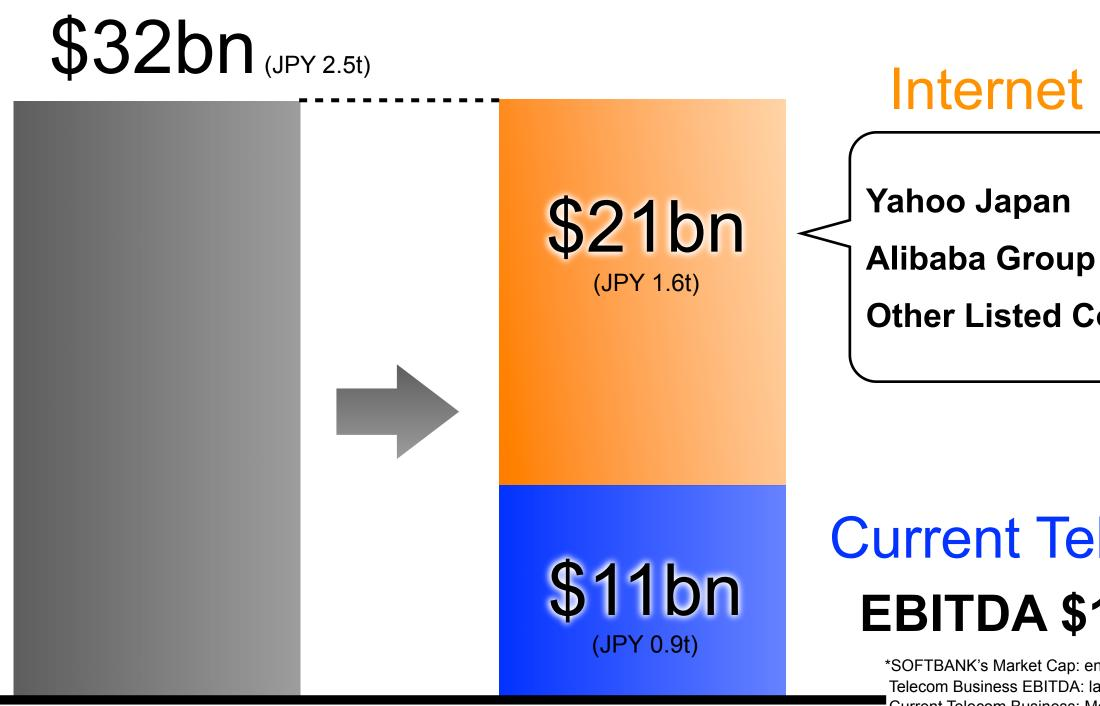
- NO Equity Financing used for Transaction (Issuance of New Shares, Convertible Bonds, etc.)
- NO Change in Dividend Policy
- Continued Focus on Early Net Debt Reduction



11



SoftBank's Market Cap





Internet Companies

Yahoo Japan\$8.5bnAlibaba Group\$11.2bnOther Listed Companies\$1.0bn

Current Telecom Business EBITDA \$11.1bn × 1

*SOFTBANK's Market Cap: end of early session, October 15th, 2012 Telecom Business EBITDA: last 12 months EBITDA Current Telecom Business: Mobile Business + Broadband Infrastructure + Fixed-line

Telecommunications



What is EBITDA? [Operating Income Before Depreciation and Amortization]



Global Earnings & Valuation Standard



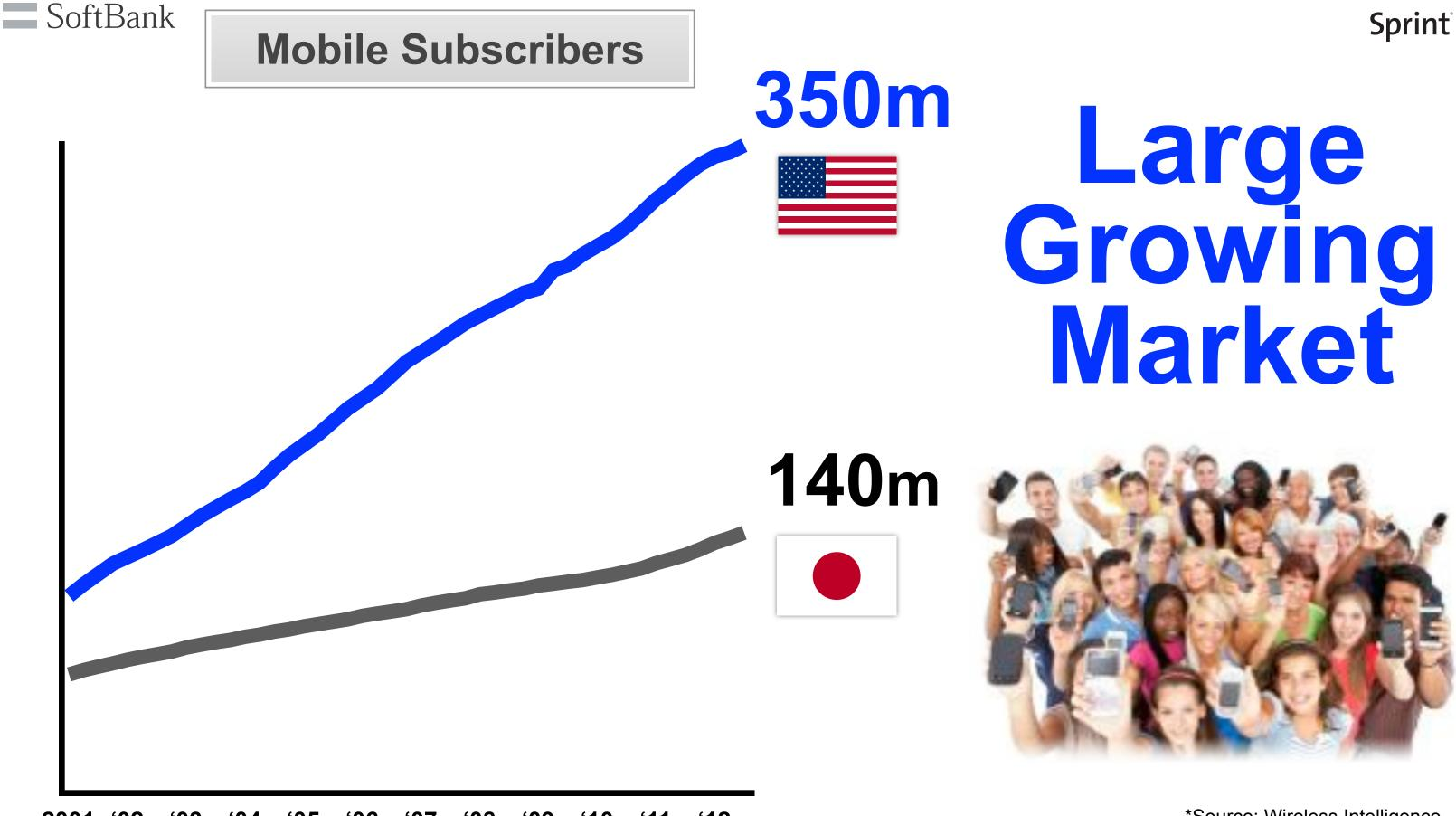
(non-cash expense)

Depreciation Amortization



US Market Opportunity





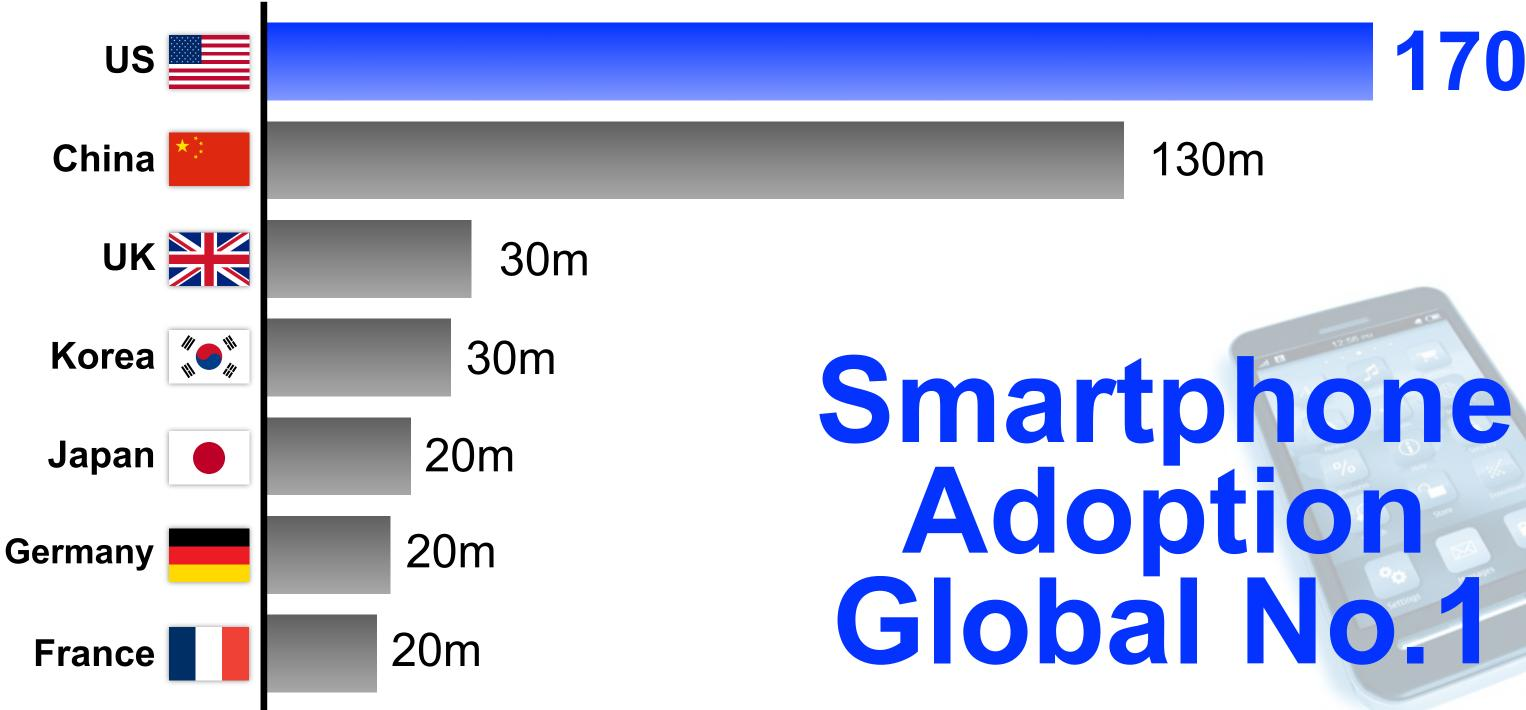
2001 **'12 '02 '03 '11** '08 **'10 '04 '05** '06



15 *Source: Wireless Intelligence



Active Smartphone Users



*Number of activated iOS and Android devices *Source: Flurry Analytics, Active Devices during July 2012

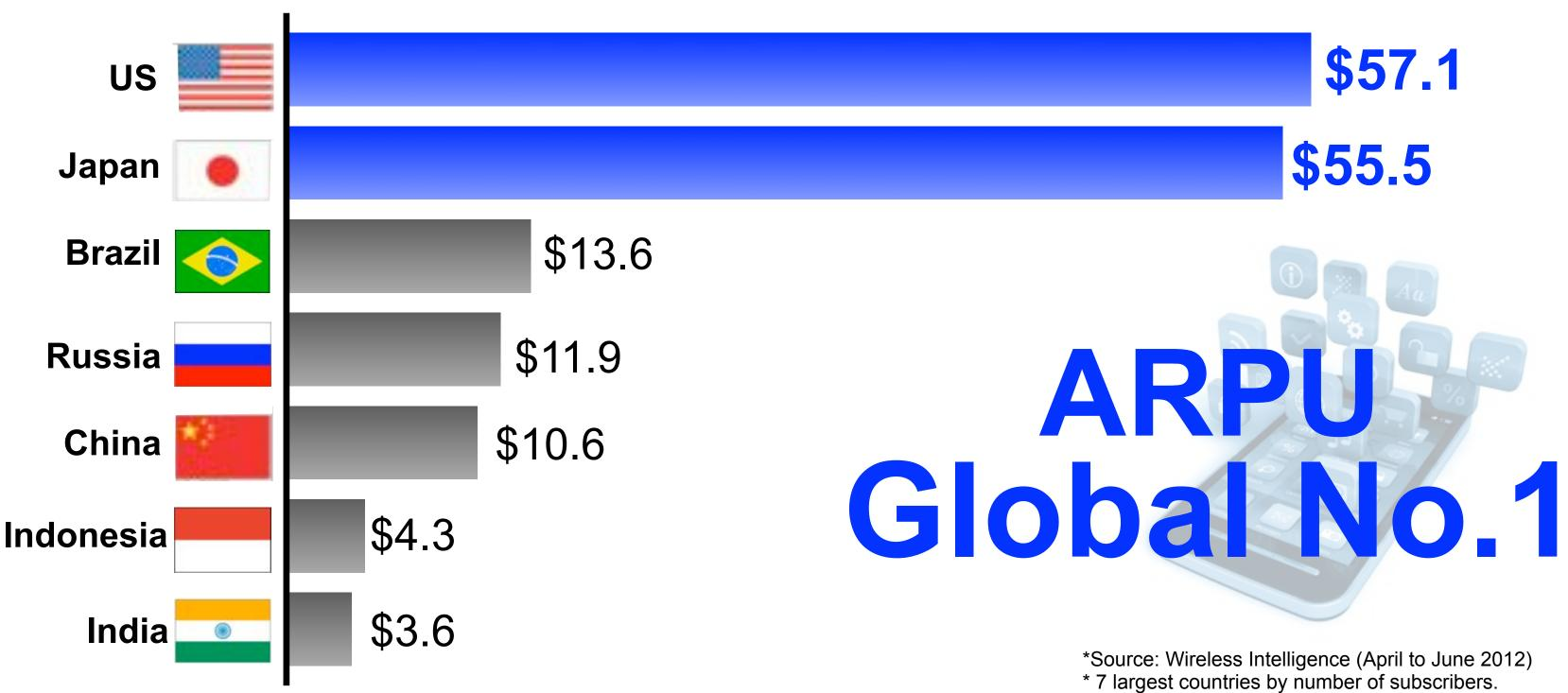


170m

130m



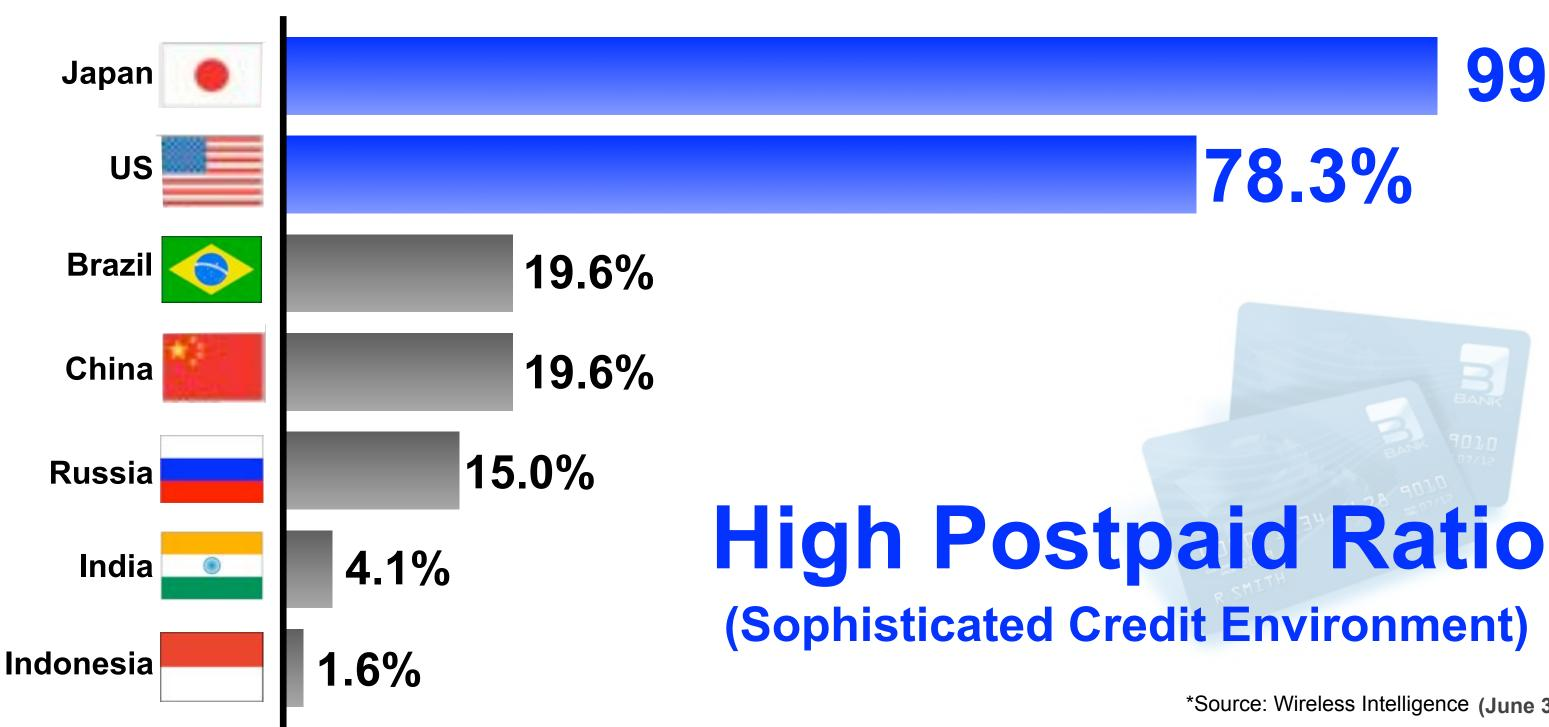
ARPU







Postpaid Ratio



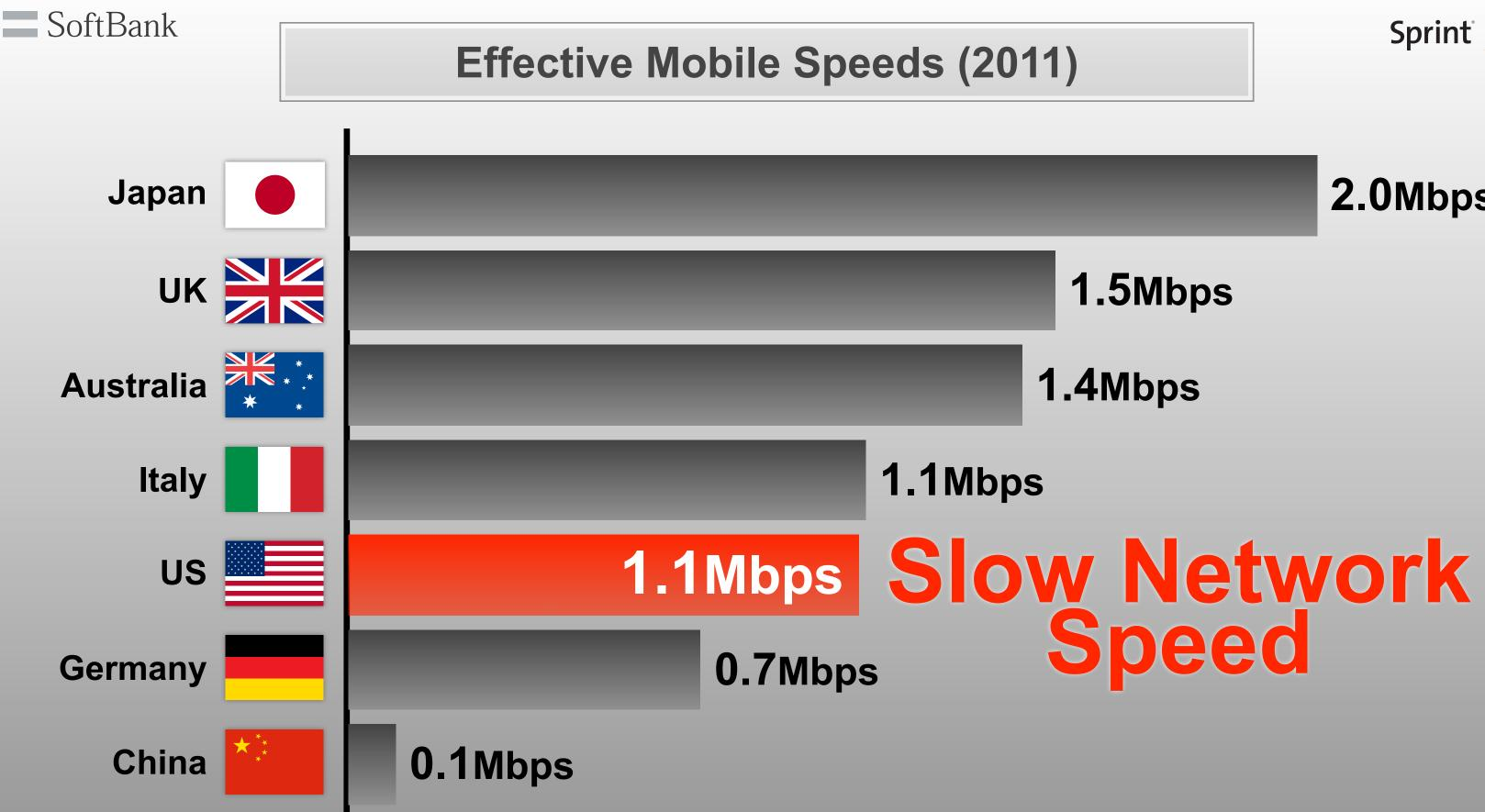


99.0%



*Source: Wireless Intelligence (June 30, 2012) *7 largest countries by number of subscribers.







2.0Mbps

1.5Mbps

1.4Mbps

*Source: Cisco VNI Mobile 2011



Duopolistic Market

Subscribers

30%

at&t

32%

verizon

Others 38%

Others 20%

36%

at&t

*Source: Wireless Intelligence Subscribers as of June 30, 2012, EBITDA as of FY2011





EBITDA





US Mobile Market

1. Large market with rapid smartphone growth 2. High ARPU and postpaid ratio 3. Slow network speed 4. Duopolistic market

Compelling Market Opportunity



SoftBank + Sprint





Sprint[®] an He

Dan Hesse Chief Executive Officer



Sprint®



ТМ



Sprint in the US Wireless Telecom Market

\$66

\$64

\$62

\$60

\$58

\$56

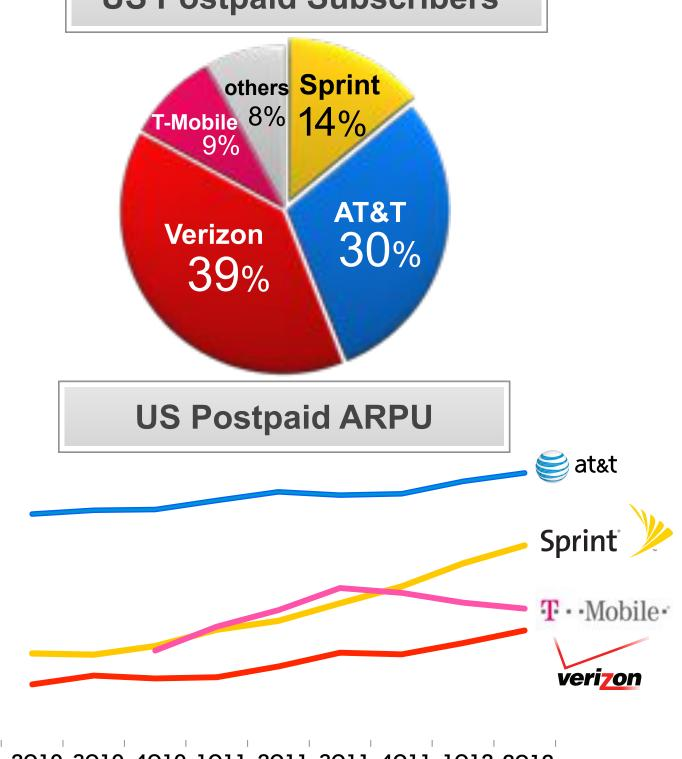
\$54

\$52

\$50

- 3rd largest postpaid carrier (33M subscribers)*
- 2nd largest prepaid carrier (15M subscribers)*
- 3rd highest revenues (\$34B annual operating revenue)
- Highest wireless service revenue growth (8.2% Year-over-Year)*
- Highest ARPU growth (7.4% Year-Over-Year)*

*As of 2Q 2012 Other Industry Subscribers based on Sprint Internal Estimates





US Postpaid Subscribers*

2010 3010 4010 1011 2011 3011 4011 1012 2012



Sprint Turnaround Begins in 2008

Phases of the Sprint Turnaround

I. <u>Recovery</u>

•Improve the Brand •Reverse subscriber trends •Begin growing Revenue •Eliminate costs •Conserve Capital in preparation for investment phase

II. Investment

- •Build world-class network platform
- •Eliminate duplicative network cost structure
- •Focus on growth of core Sprint Platform business

2008 - 2011

2012 - 2013



III. <u>Margin Expansion</u>

•Expect strong margin improvement from Network Vision and continued revenue growth





Customer Experience

- #1 in overall satisfaction among major US carriers
- Most improved US company across all 47 industries over the past 4 years
- Only US company in any industry to go from last to first over the past 4 years



- Sprint Q2 2012 Highest satisfaction with purchase experience among full service wireless providers (3rd Consecutive)
- **Boost Q1 2012 Highest satisfaction with purchase** experience among non-contract wireless providers (2nd Consecutive)
- Virgin Q2 2012 Highest in satisfaction for customer care with non-contract wireless service (2nd Consecutive)







Sprint Brand Net Promoter Score



2009 3009 4009 1010 2010 3010 4010 1011 2011 3011 1012 2012

- Only US Carrier to Improve Net Promoter Score Year-Over-Year and **Sequentially in 2Q12**
- Fastest Customer Growth Rate Among US National Postpaid Wireless Brands Over the Last Two Years



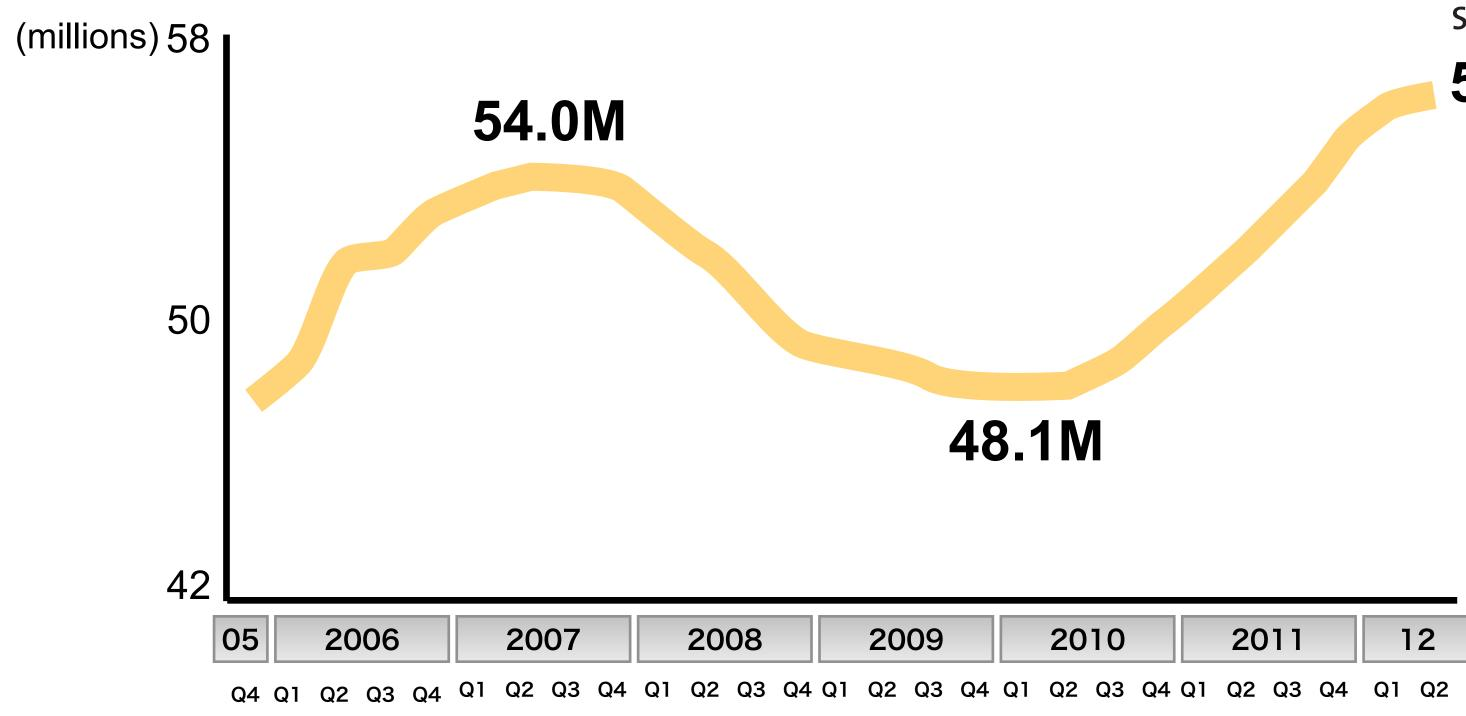
Sprint **All time high**

Independent third party study



Total Subscribers

End of 2nd quarter total subscribers at all time high





et all time high Sprint Sprint 56.4M



Brand - Sustainability



#3 Greenest US Company

Only Telecom Provider in Top 25

 Sprint named to Dow Jones Sustainability Index (DJSI) North America as the Mobile Telecommunications Sector Leader for second year in a row

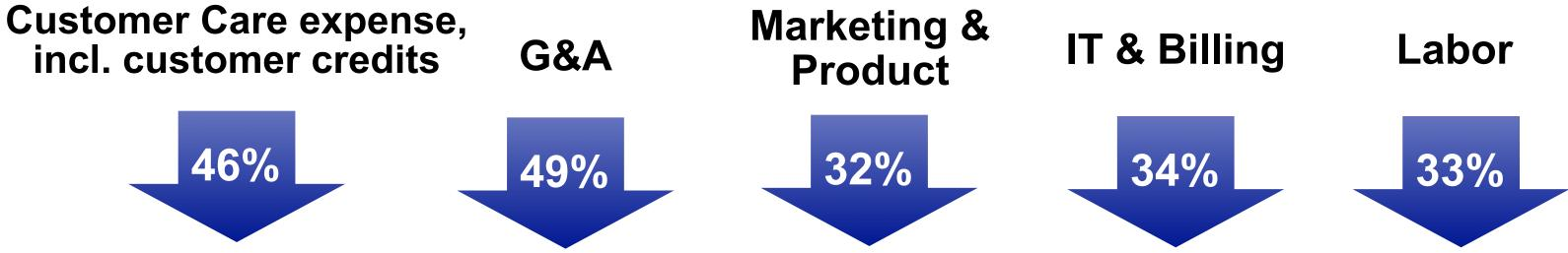




Cash

Simplified the Business – Rate Plan Combinations Reduced 85%

Good Customer Service Costs Less*



•\$4.7B reduction in Annual Cash Spend*

•2Q12 Adjusted OIBDA of \$1.45B up 10% Year-over-Year and 20% Sequentially



*2011 compared to 2007 spend levels



Cash - Network Vision Overview

- Shutdown Nextel Platform
- Modernize Sprint Platform
- Deploy LTE Network

Economic Benefits

- •Eliminate network duplication, over \$1.5B in fixed costs annually
- Reduced roaming costs
- Reduced operating costs
- •More efficient use of CapEx
 - ~50% reduction in cost/GB
 - •~50% reduction in cost/minute

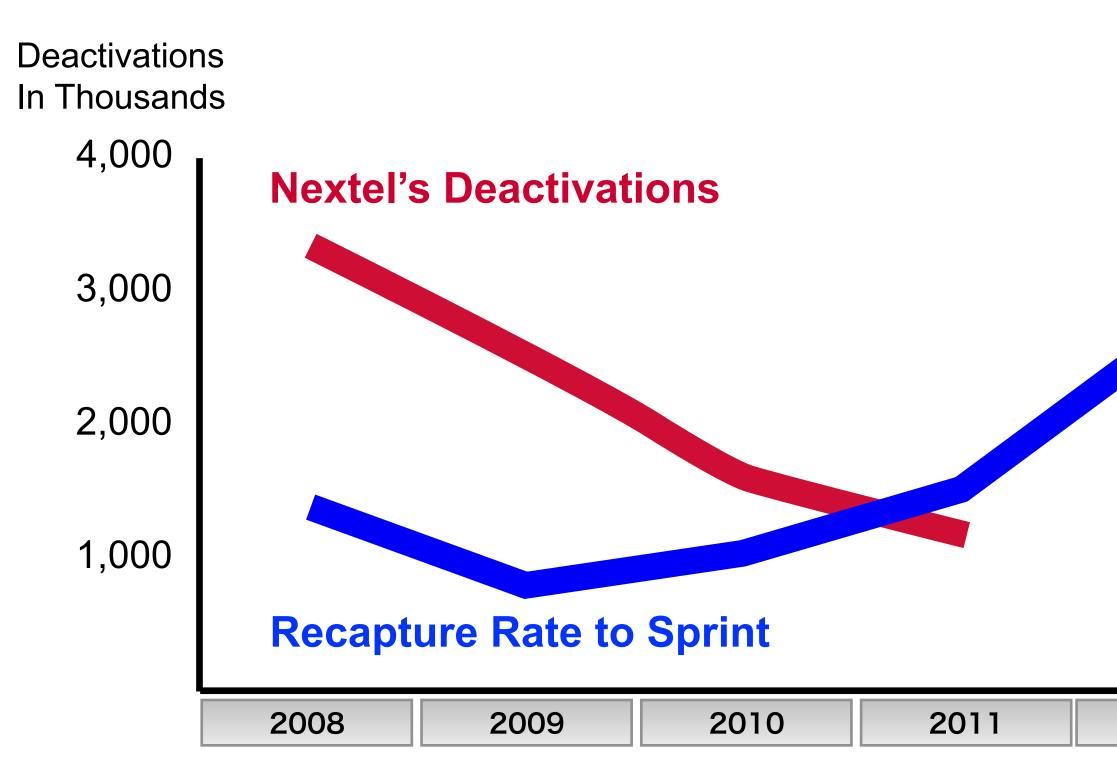








Postpaid Nextel Platform Recapture





Recapture Rate

80%

60%

40%

20%



2012





Good Start to Phase II

Phases of the Sprint Turnaround

I. <u>Recovery</u>

 Improve the brand •Reverse subscriber trends •Begin growing revenue •Eliminate costs •Conserve capital in

preparation for investment phase

II. Investment

- •Build world-class network platform
- •Eliminate duplicative network cost structure
- •Focus on growth of core Sprint Platform business

2008 - 2011

2012 - 2013



III. <u>Margin Expansion</u>

•Expect strong margin improvement from Network Vision and continued revenue growth





Transaction Benefits

Creates a stronger, more robust US competitor

- Fuels continued Sprint turnaround by enhancing financial position
- Creates financial flexibility for new growth opportunities

SoftBank's proven track record

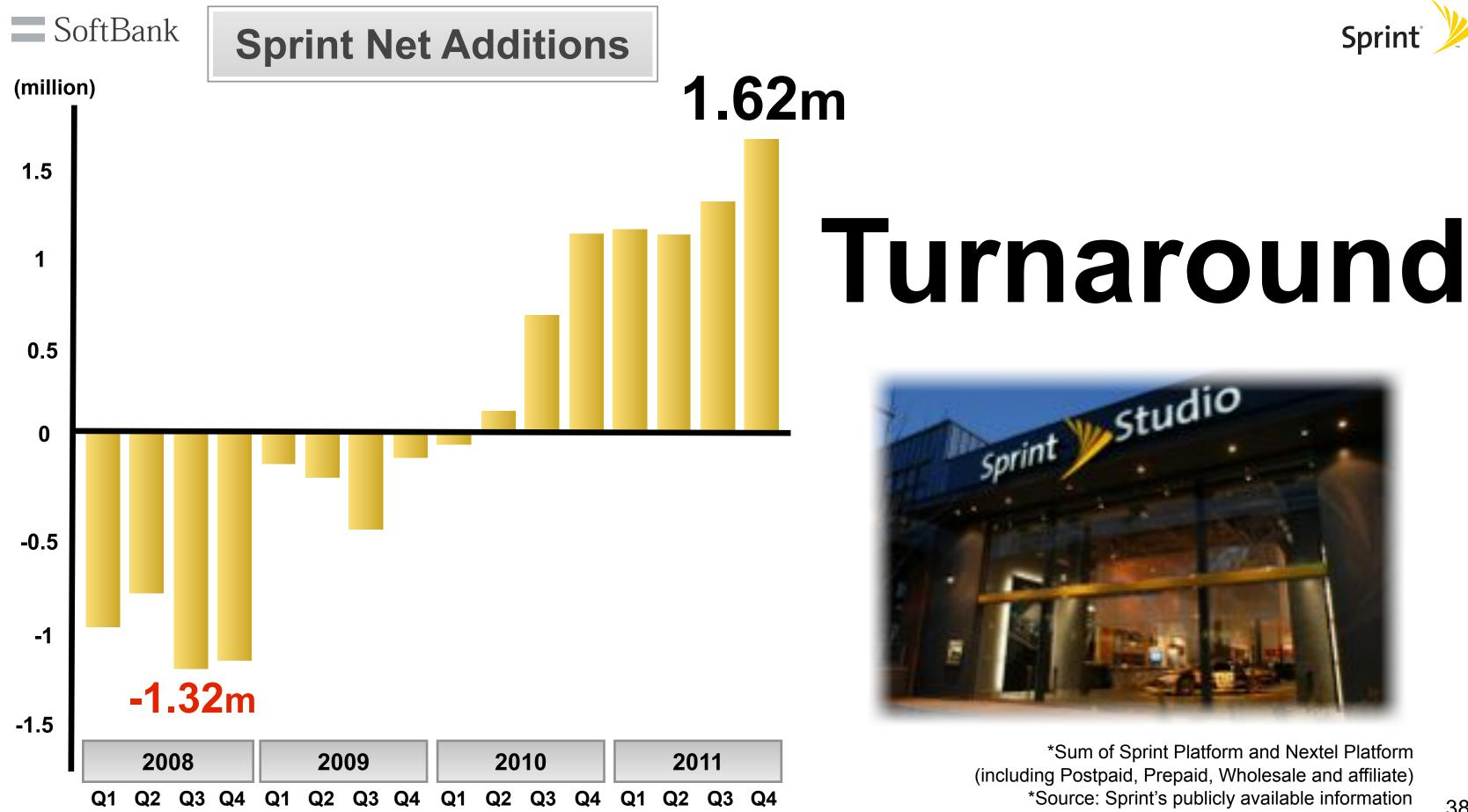
- History of improving competitive position & financial performance
- Leader in providing advanced LTE technology

Best path to grow shareholder value



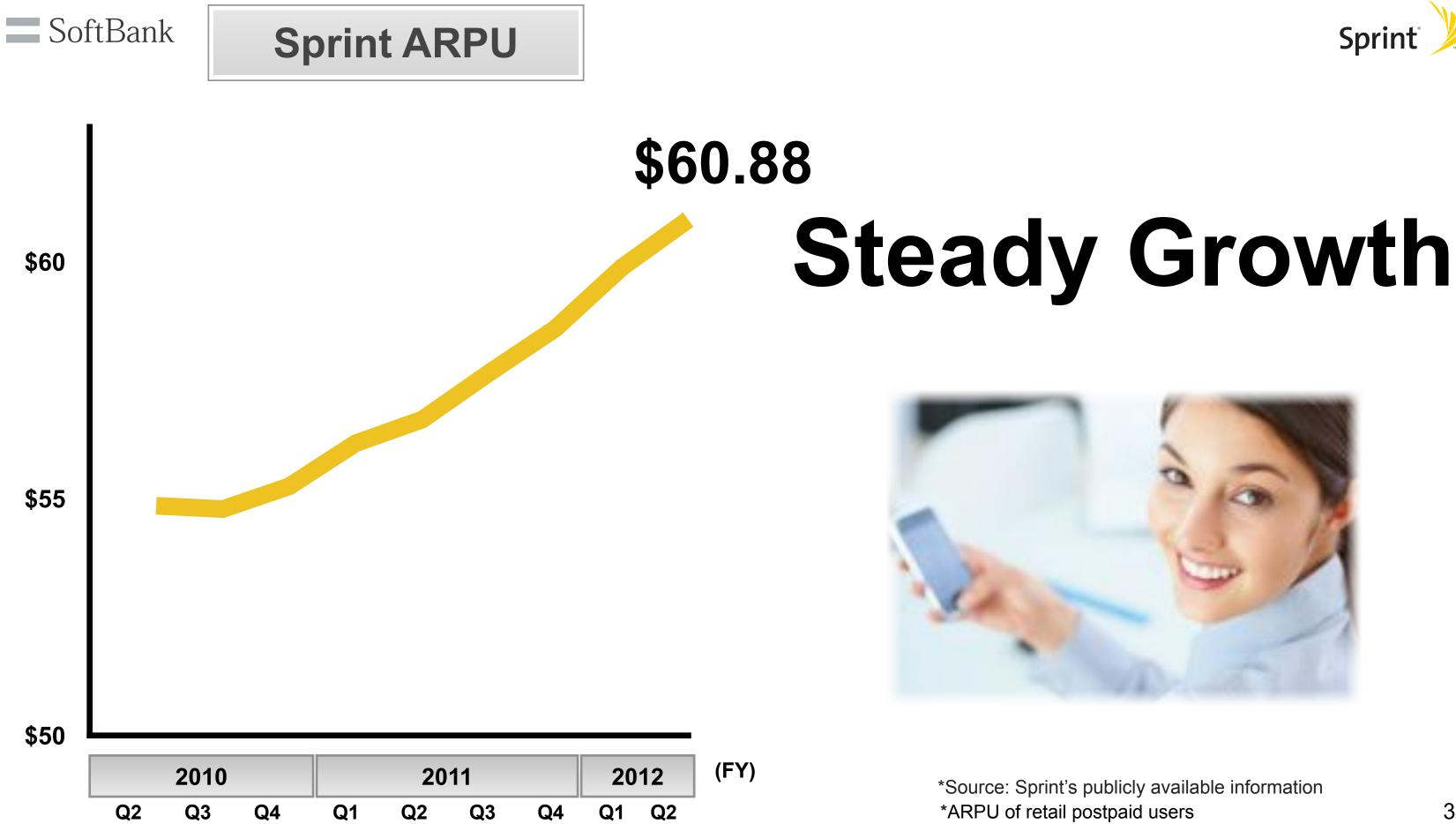
SoftBank + Sprint[®]







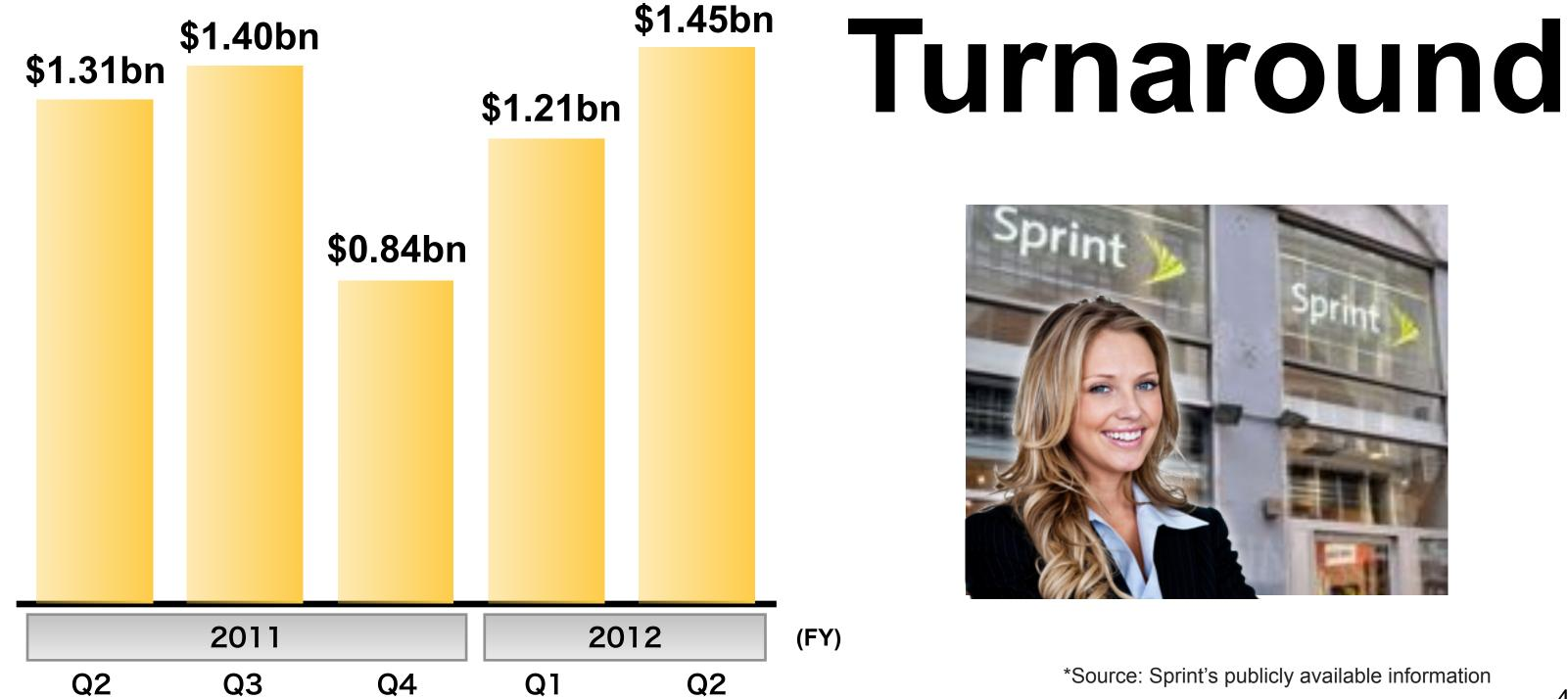
*Sum of Sprint Platform and Nextel Platform







Sprint Adjusted OIBDA











Phases of the Sprint Turnaround

I. <u>Recovery</u>

- •Improve the brand
- •Reverse subscriber trends
- •Begin growing revenue
- •Eliminate costs
- •Conserve capital in preparation for investment phase

II. Investment

- •Build world-class network platform
- •Eliminate duplicative network cost structure
- •Focus on growth of core Sprint Platform business

2012 - 2013

SoftBank

2008 - 2011



III. <u>Margin Expansion</u>

•Expect strong margin improvement from Network Vision and continued revenue growth

2014+



Two Questions





Question 1 Will this investment pay off?



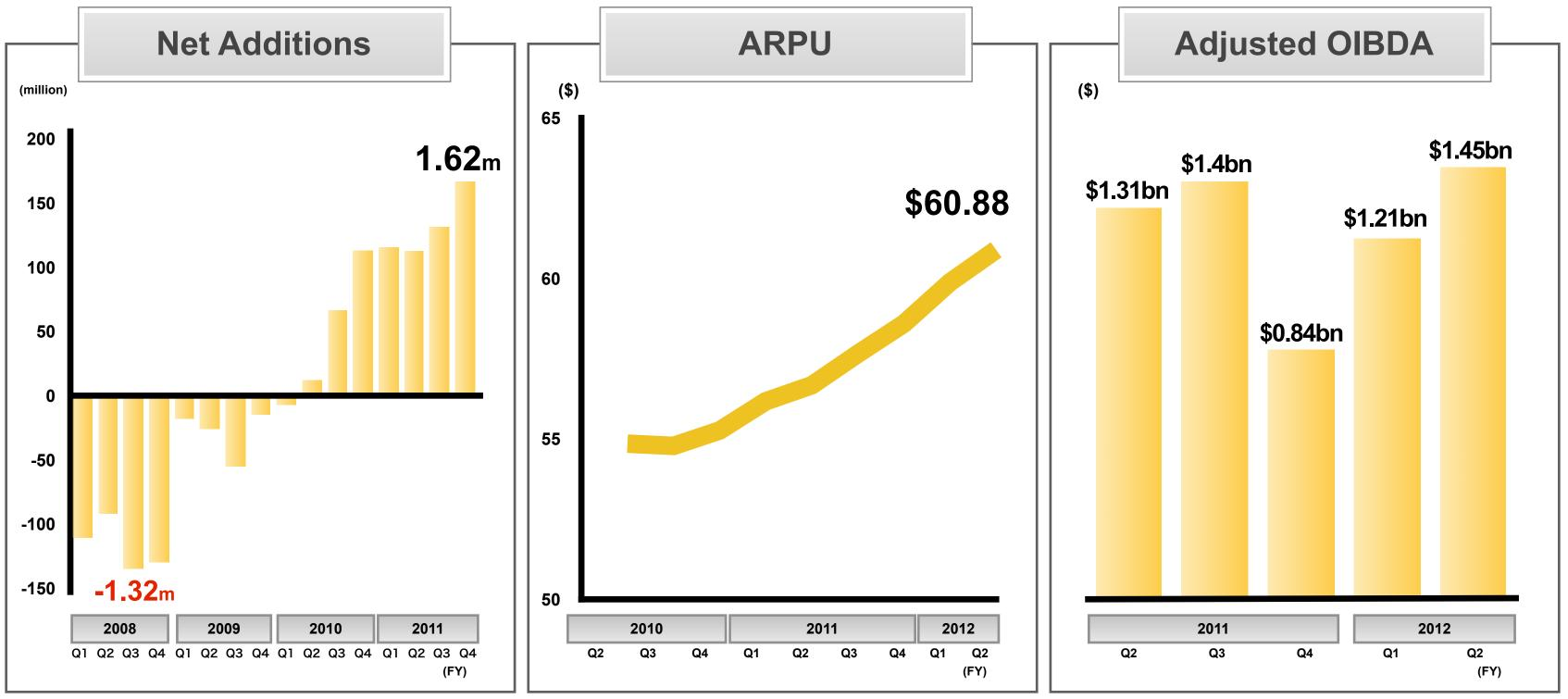




We are confident.



Sprint Recovery Already in Progress Sprint[®]







SoftBank's Contribution Creates Enhanced Competitiveness

Capital Strategy





SoftBank's Contribution (Capital)

New Capital: \$8.0bn (JPY 624bn)

- Network Enhancement
- Strategic Investment
- Strengthen Balance Sheet



48



SoftBank's Contribution (Strategy)

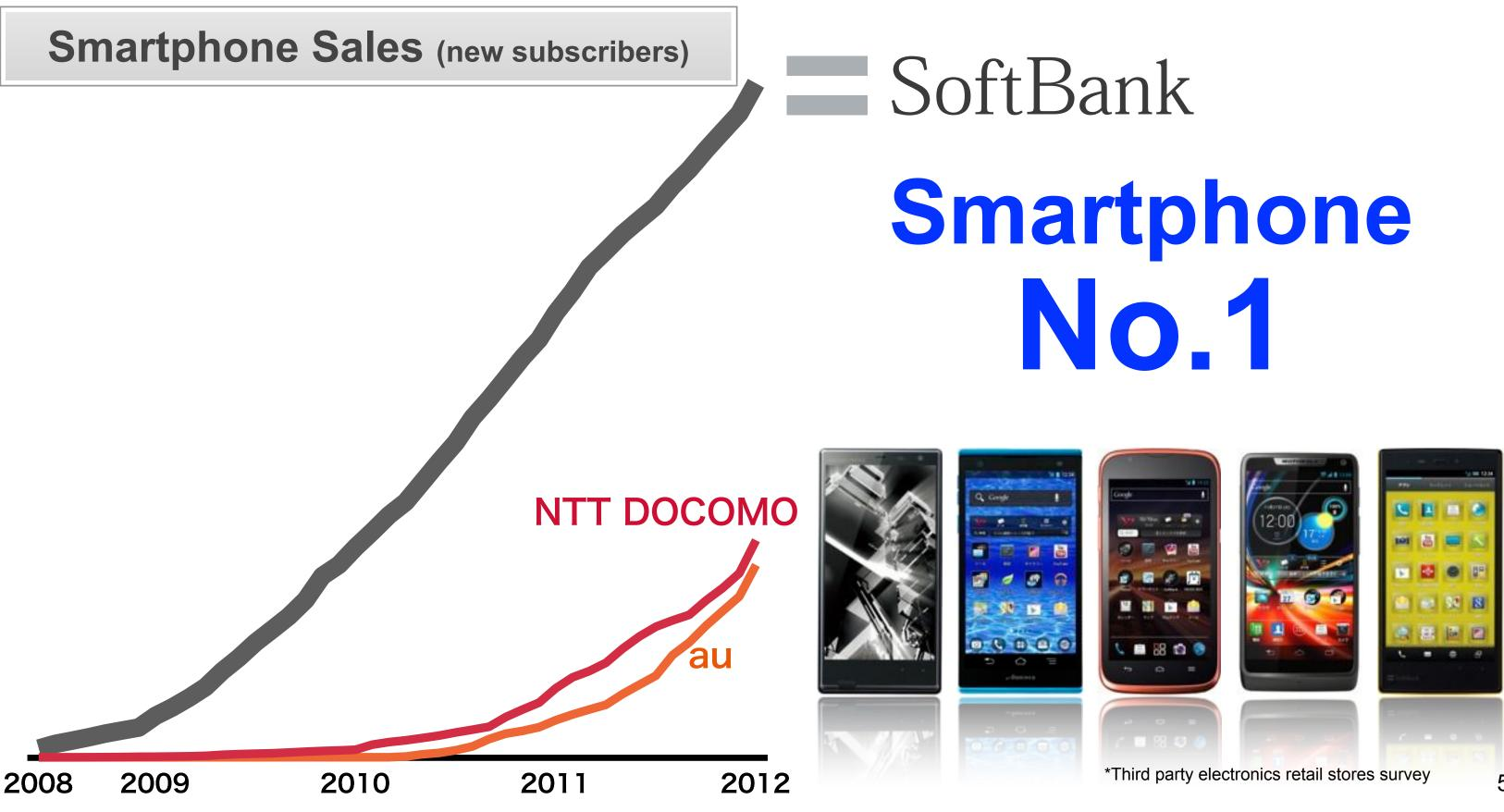
Group Synergy

- Smartphone Strategy - LTE Strategy - Proven Turnaround Track

Record












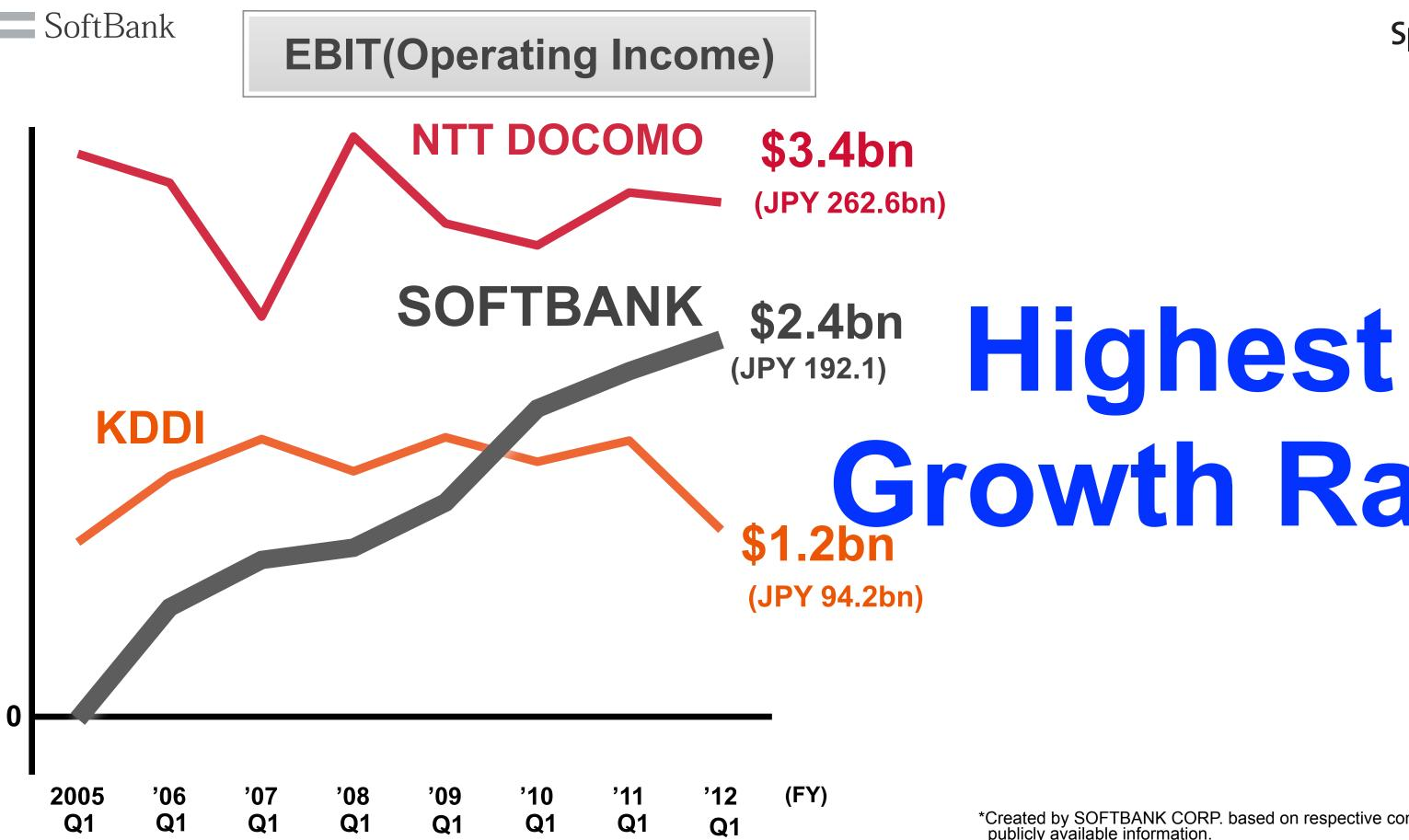
Effective Mobile Speed



*Source: ICT Research & Consulting survey (average across major cities as of August 28, 2012) *Average of downlink speed measured 3 times for each service at 18 railway stations in Tokyo area.



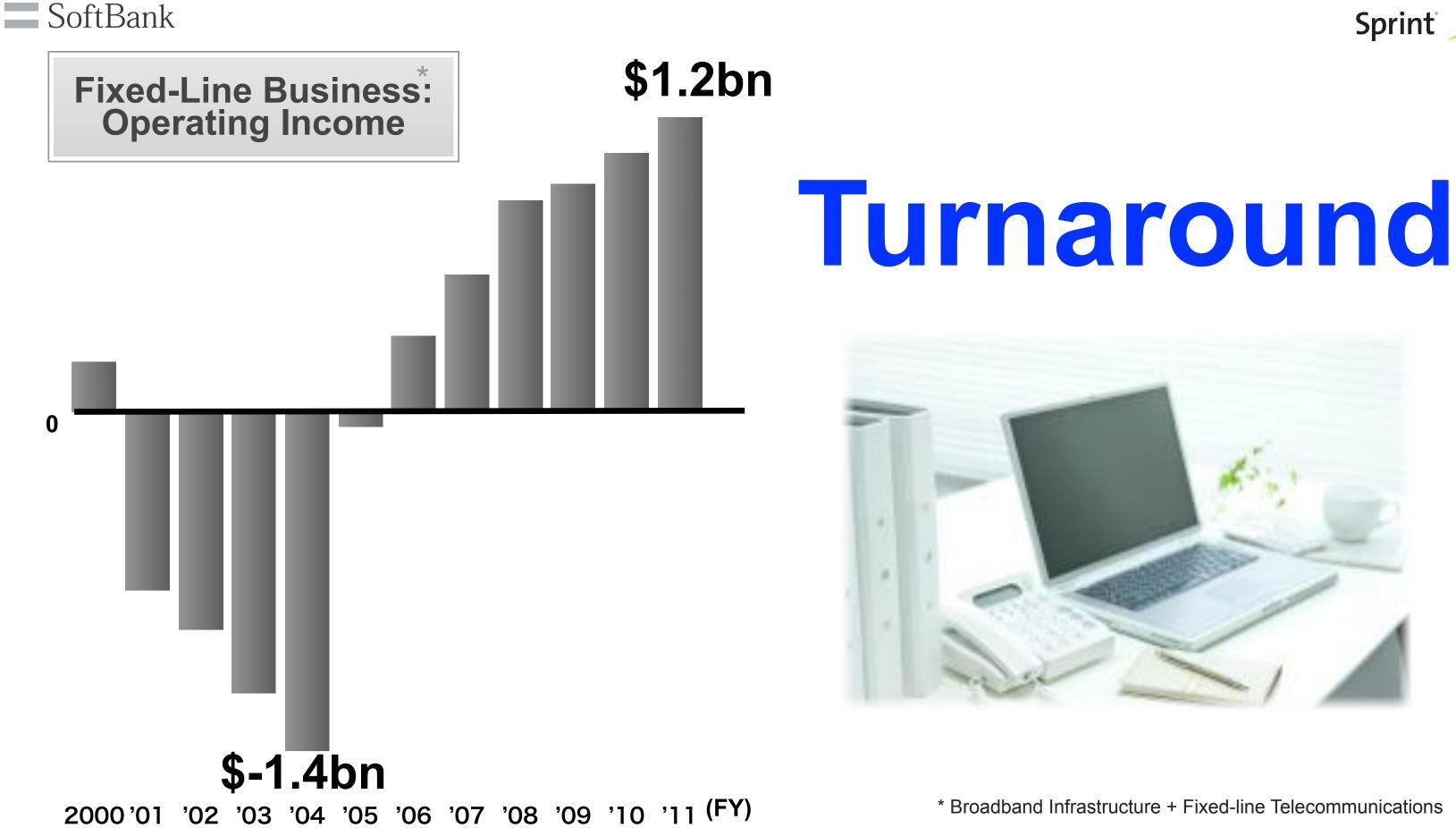
18.2Mbps





Growth Rate

*Created by SOFTBANK CORP. based on respective companies' publicly available information.

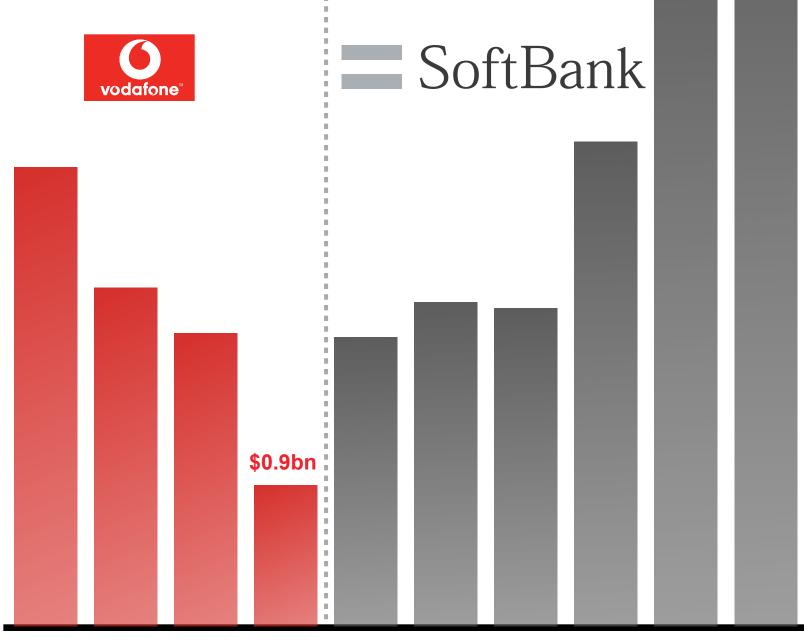






Mobile: Operating Income

\$5.5bn



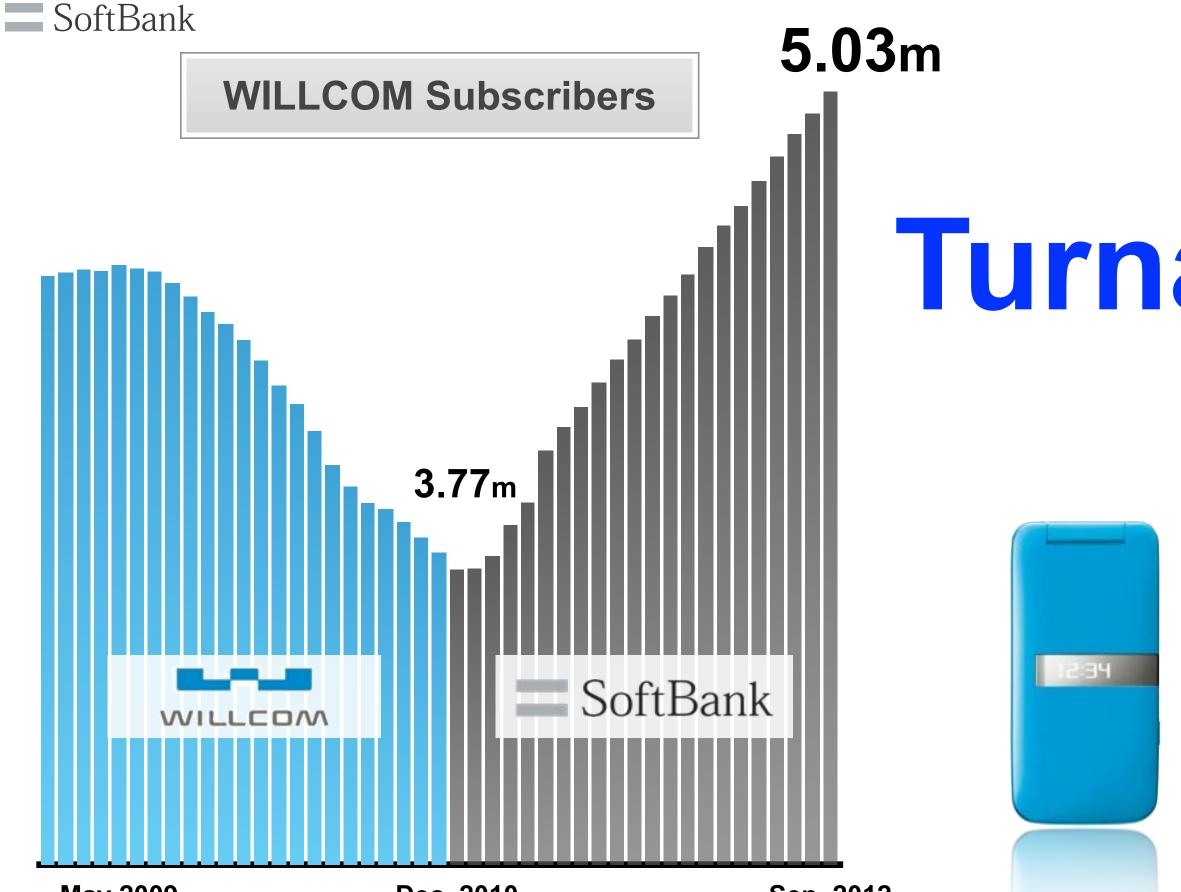




2002 '03 **'**]] **'05 '**06 **'07 '08 '09 '10 '04**



Turnaround



May 2009

Dec. 2010

Sep. 2012



Turnaround






*PHS + 3G

55







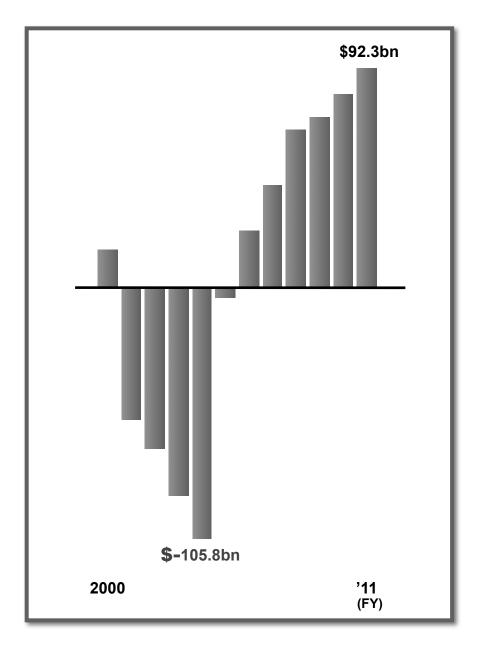
2010

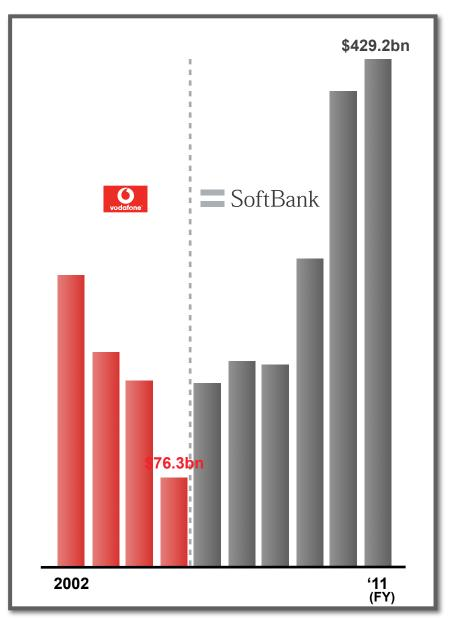
WILLCOM Management Failure







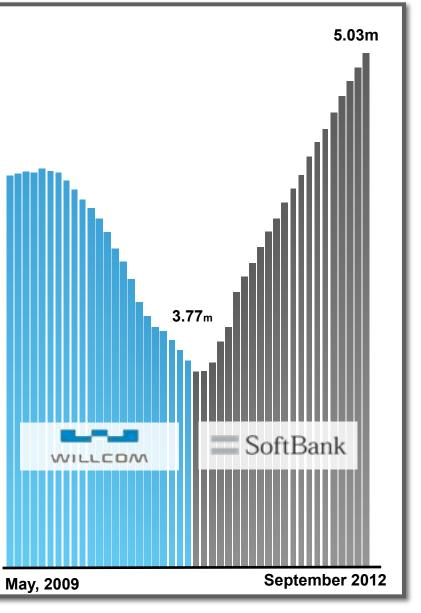




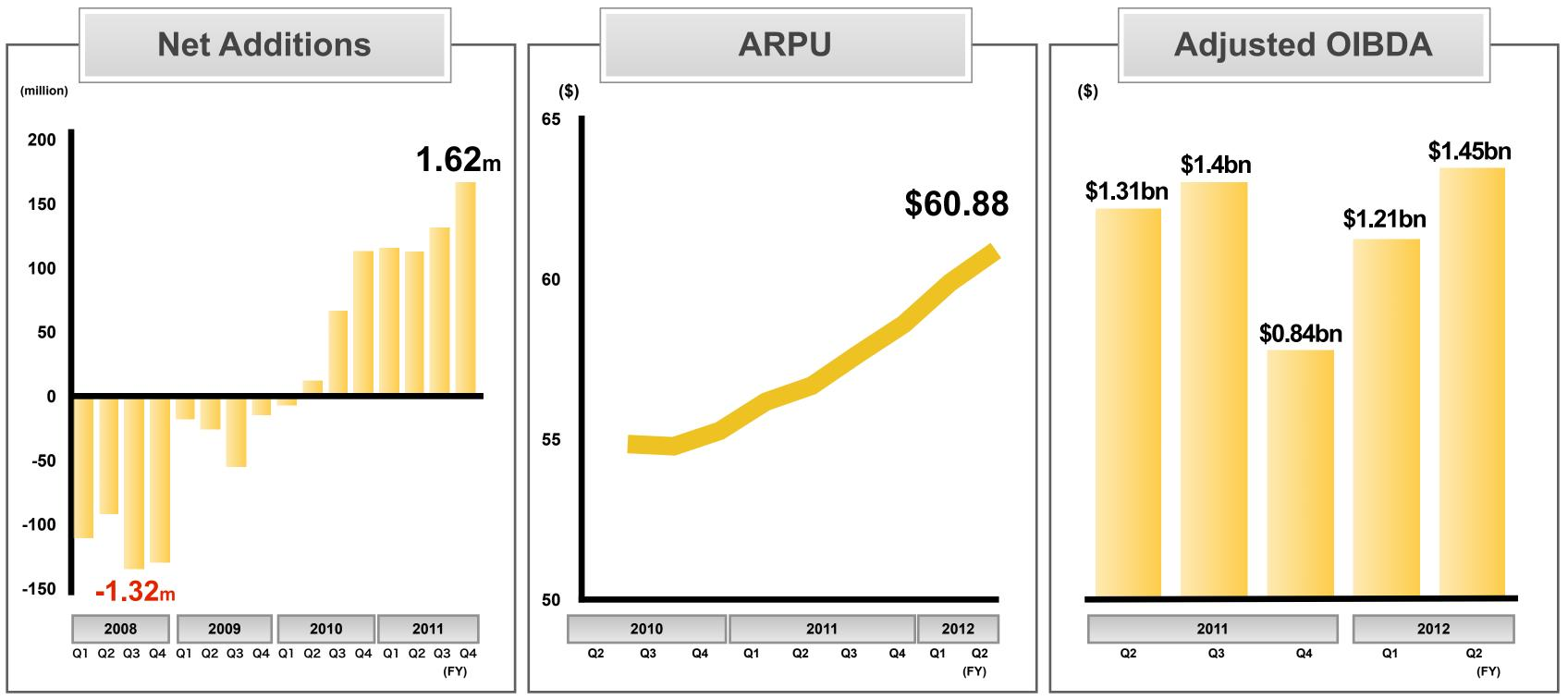
Proven Turnaround Track Record



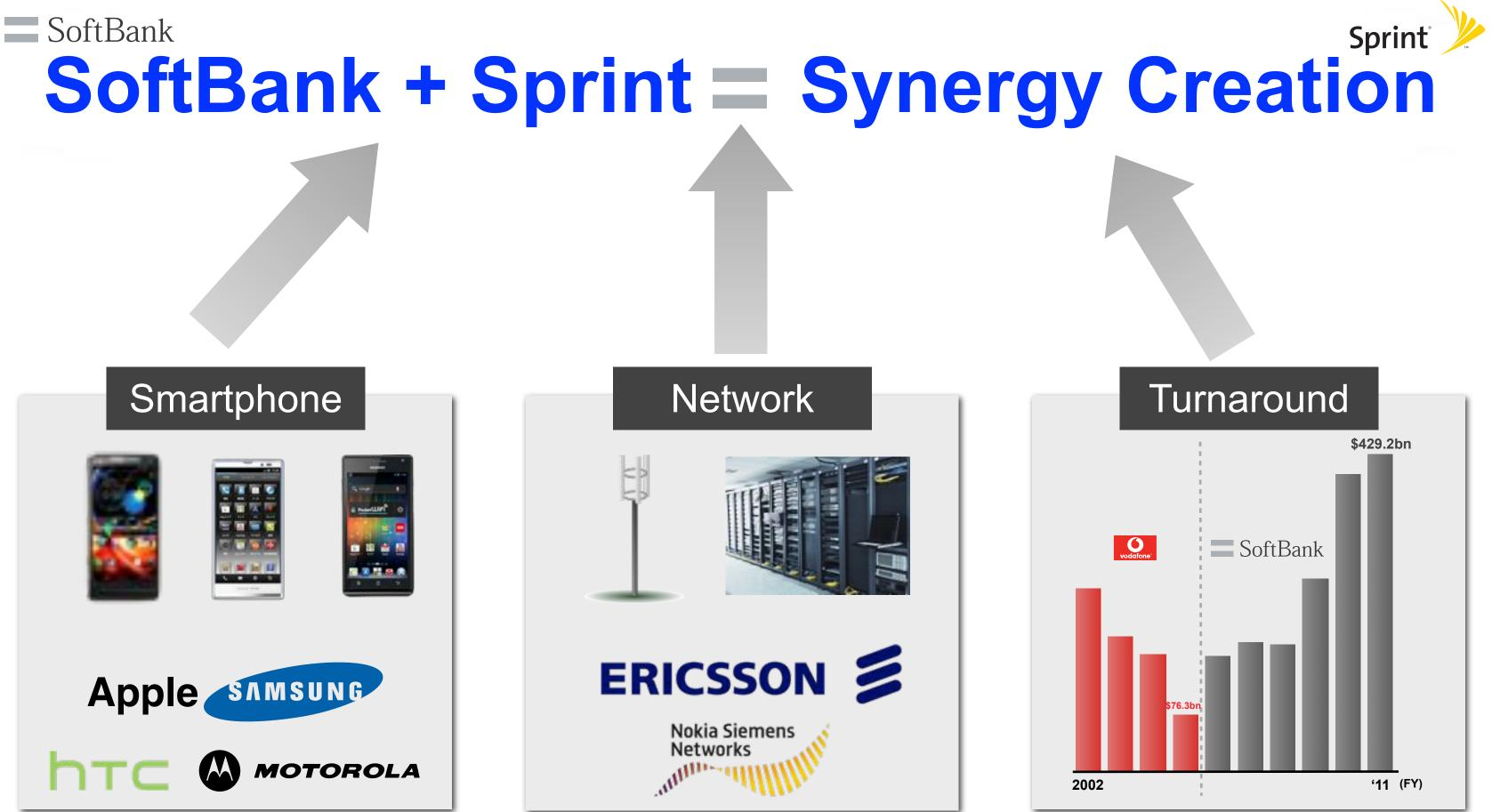
WILLOM



Sprint Recovery Already in Progress Sprint[®]

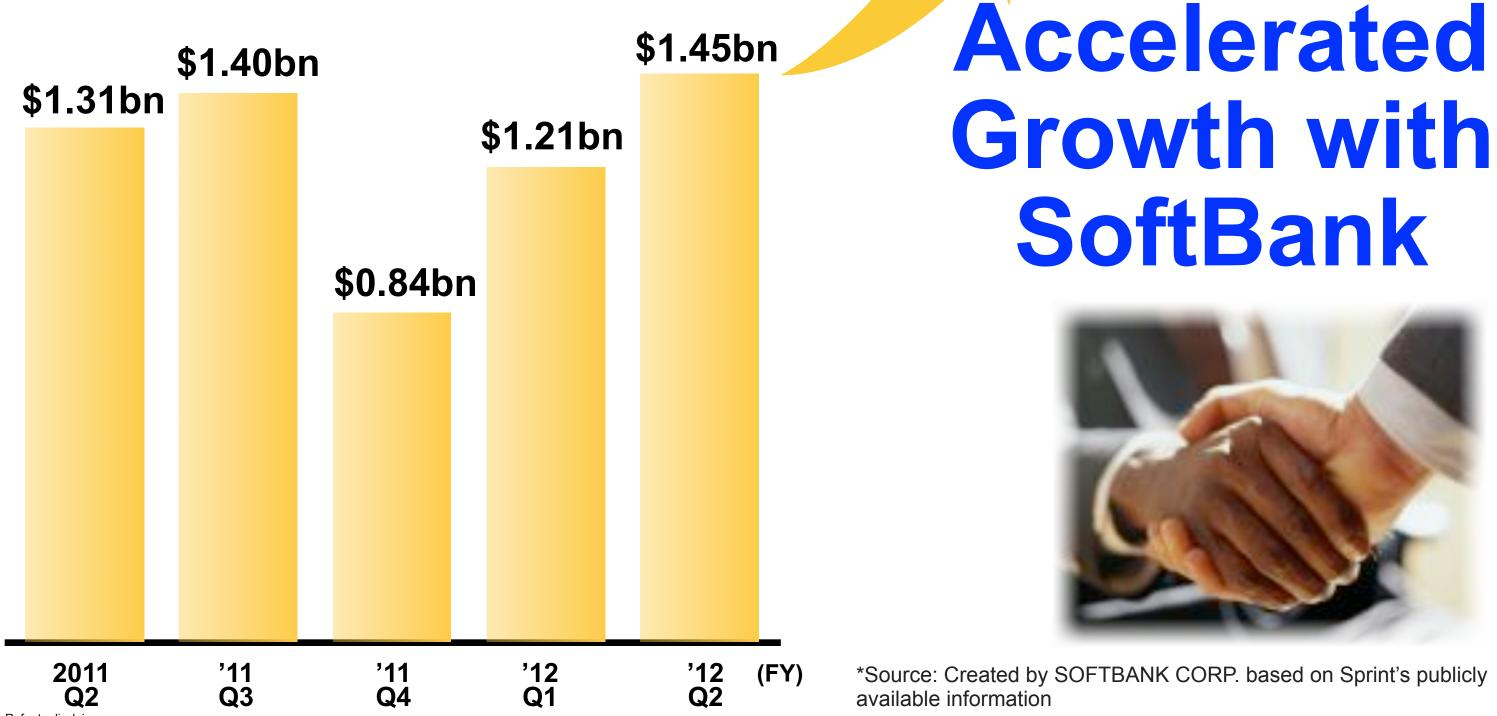






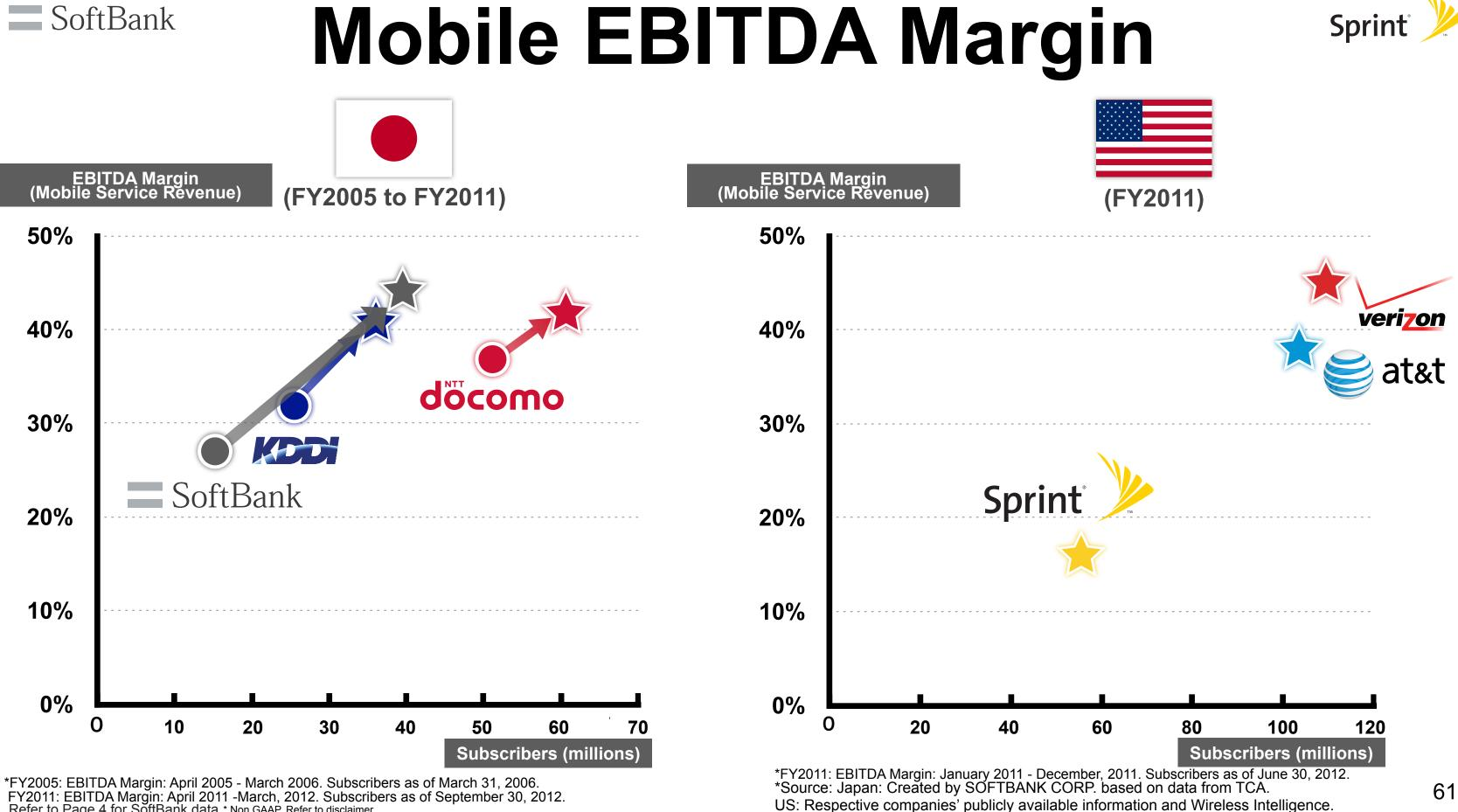


Sprint Adjusted OIBDA









Refer to Page 4 for SoftBank data * Non GAAP. Refer to disclaimer.



Question 2 Can SoftBank repay the new debt?







We are confident.





Net Debt

\$34.2bn (JPY 2.67t) \$2.6bn (JPY 0.2t) \$18.6bn (JPY 1.45t) \$8.3bn \$31.7bn **Lease Obligations** (JPY 0.65t) (JPY 2.47t) \$10.3bn **Net Debt (excluding lease obligations)** (JPY 0.8t)

Jun. 30, 2006

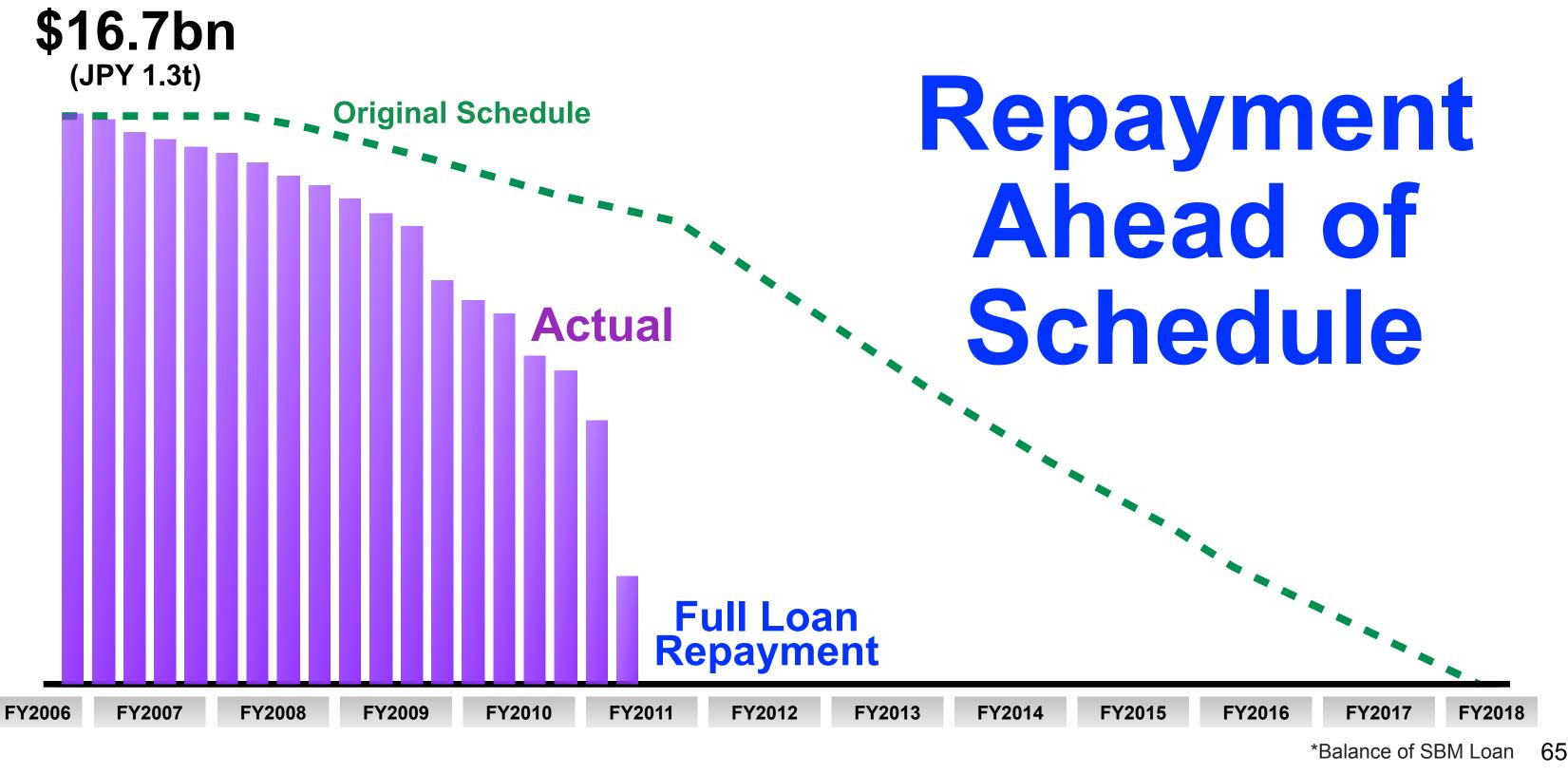
Jun. 30, 2012



Large Reduction

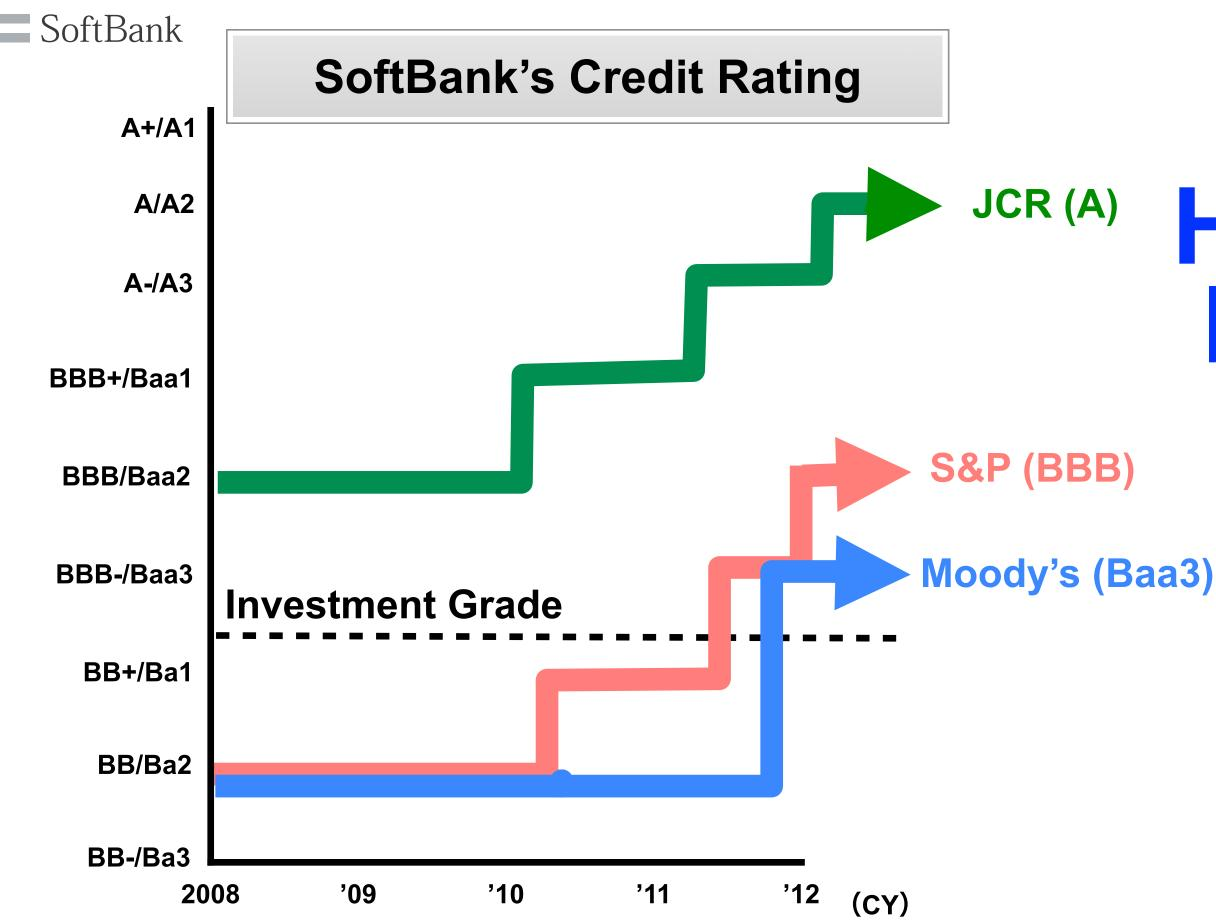


Vodafone K.K. Acquisition Financing









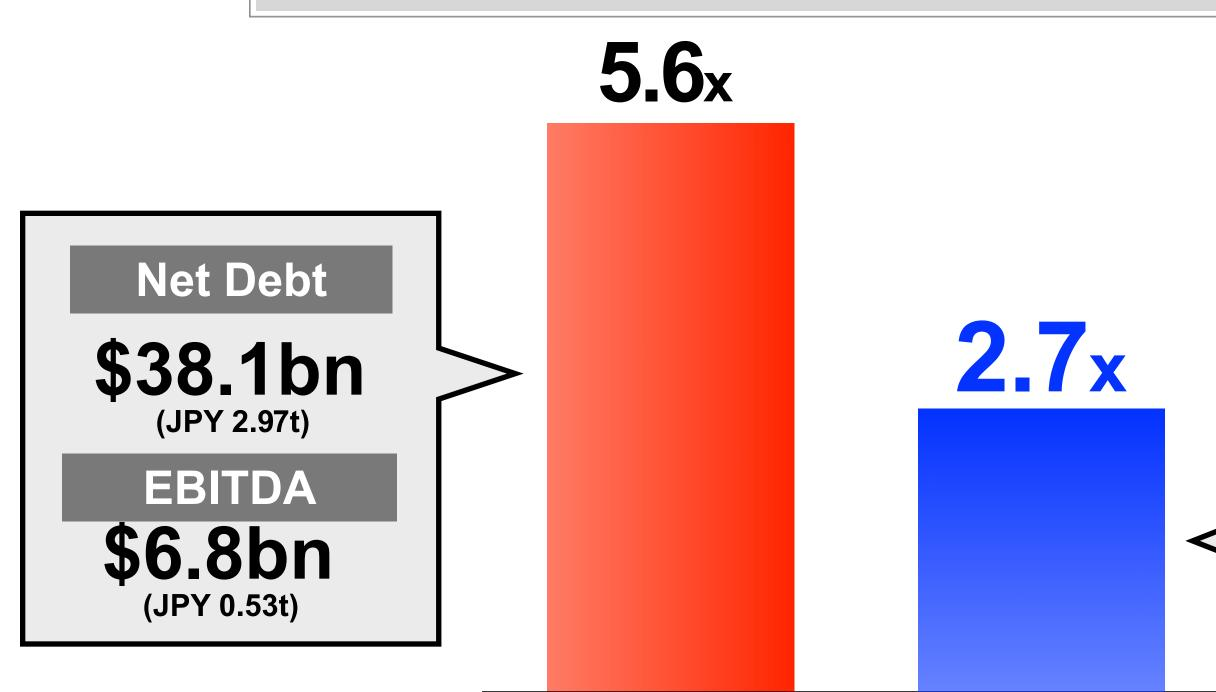


Highest Rating Ever





Net Debt/EBITDA Multiple



Vodafone K.K. Acquisition

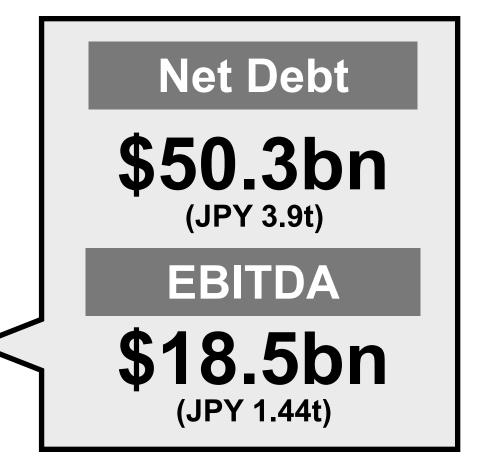
Sprint + SoftBank

* Pro forma

* Non GAAP. Refer to disclaimer.

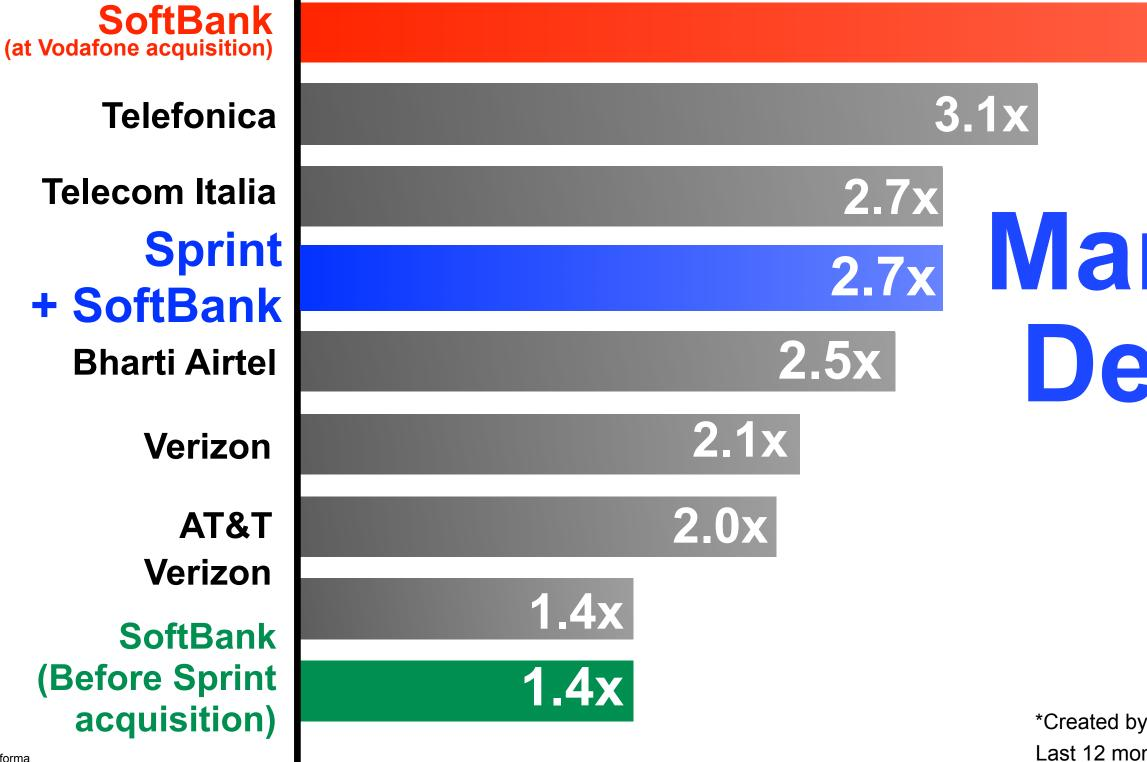






*Consolidated based on last 12 months EBITDA

Net Debt/EBITDA Multiple (Major global mobile operators)



SoftBank





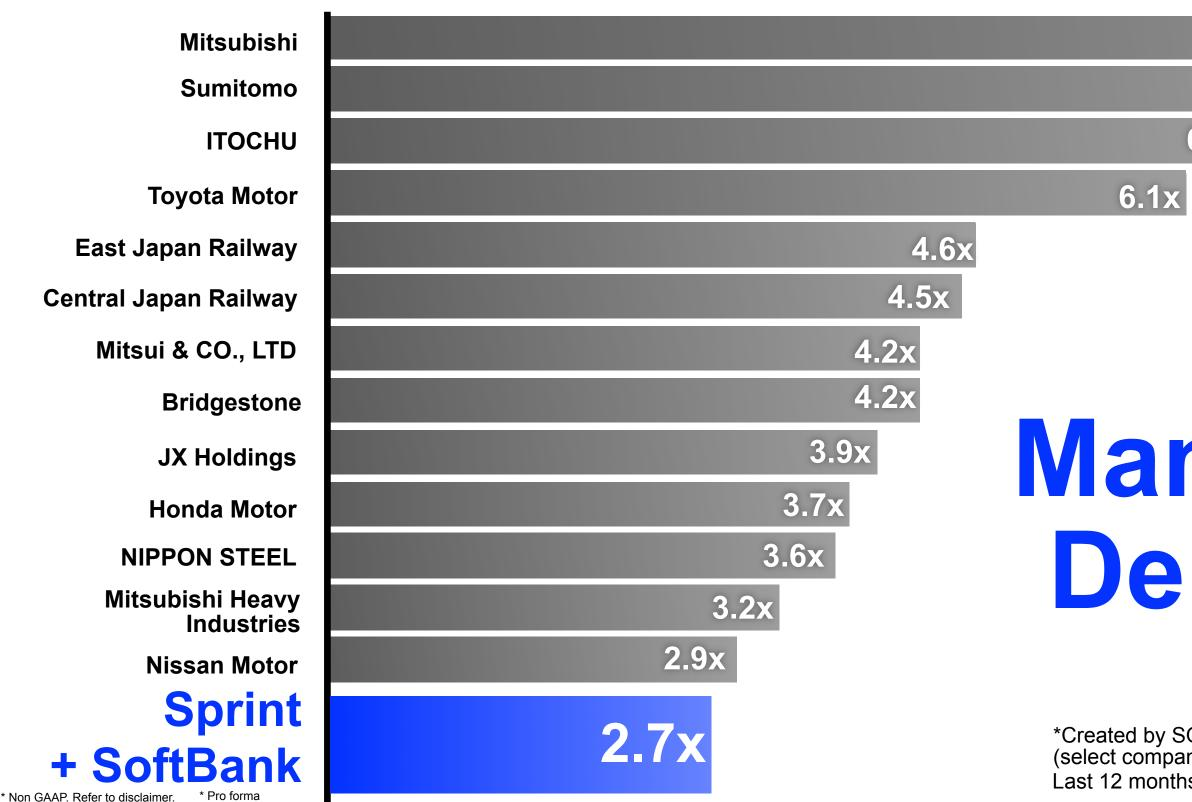


Manageable **Debt Level**

*Created by SOFTBANK CORP. based on Bloomberg data. Last 12 months EBITDA. Net debt as of June 30, 2012.



Net Debt/EBITDA Multiple (Major companies in Japan)













Manageable **Debt Level**

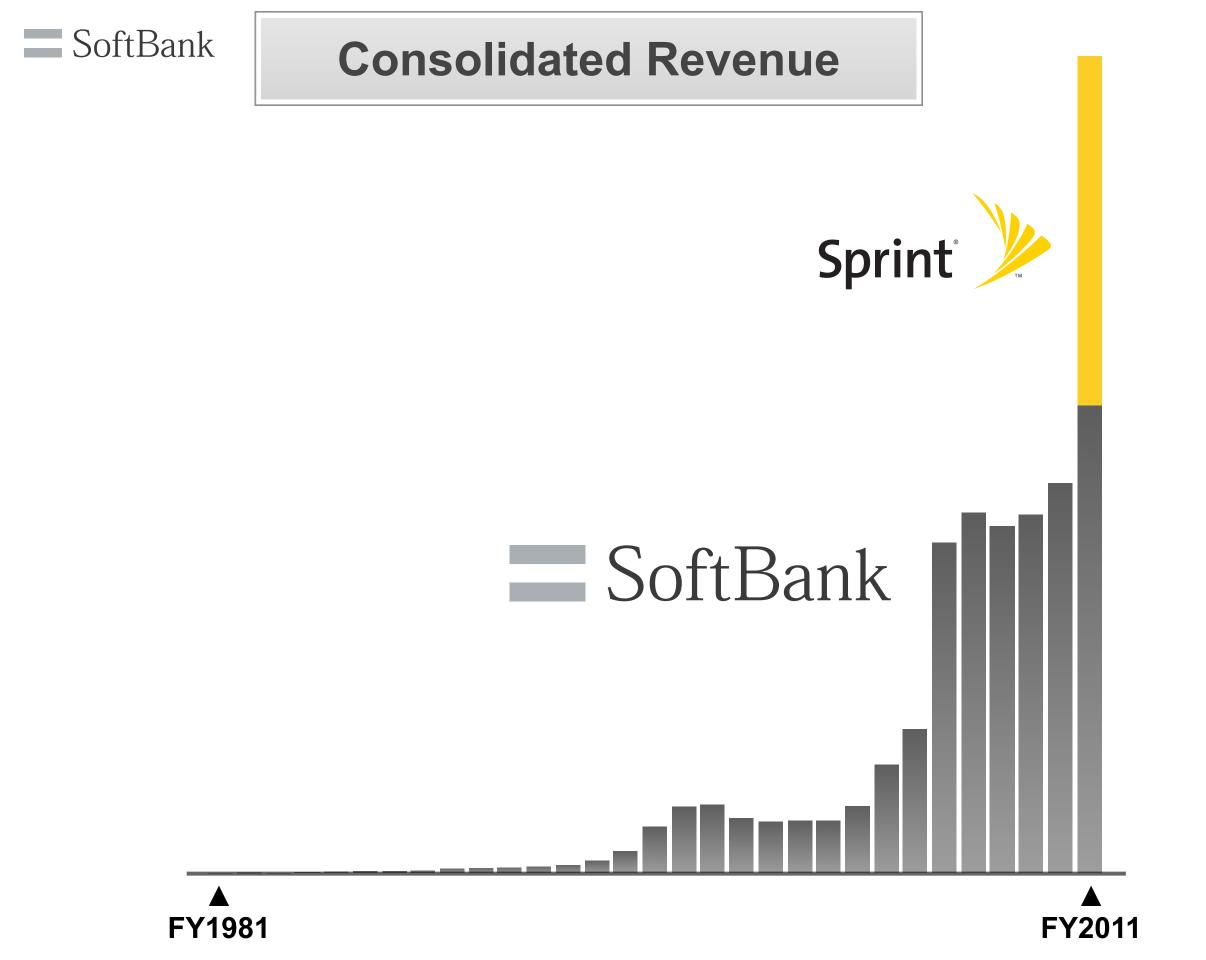
*Created by SOFTBANK CORP. based on Bloomberg data (select companies with market cap more than JPY 1t). Last 12 months for EBITDA. Net debt as of June 30, 2012.

69

Dual Growth Engines

SoftBank + Sprint







\$80bn (JPY 6.3t)

* Pro forma Refer to Page 4 for SoftBank data



Consolidated EBITDA



SoftBank





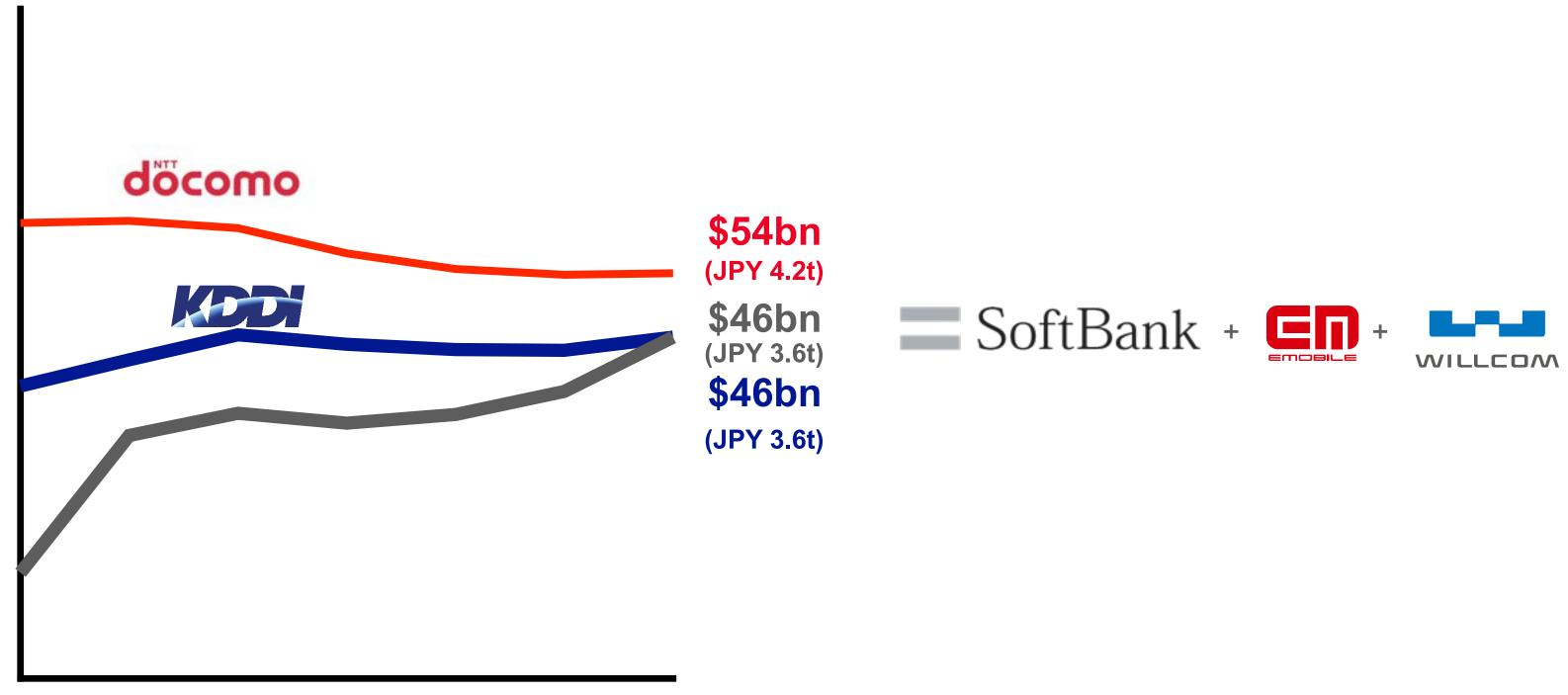


\$18bn (JPY 1.4t)

* Pro forma Refer to Page 4 for SoftBank data



Consolidated Revenue

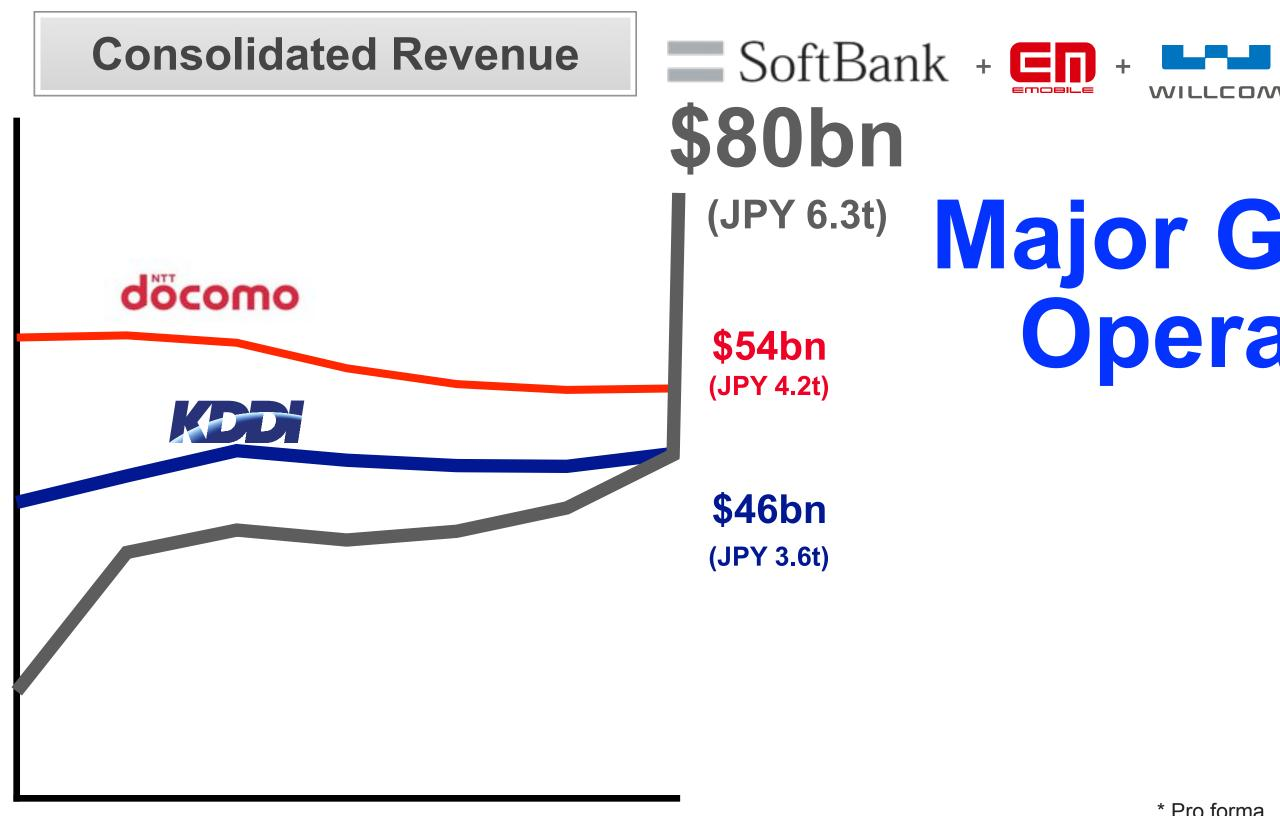


FY2011



Refer to Page 4 for SoftBank data





FY2011






Major Global Operator

* Pro forma Refer to Page 4 for SoftBank data



Mobile Revenue (January - June)





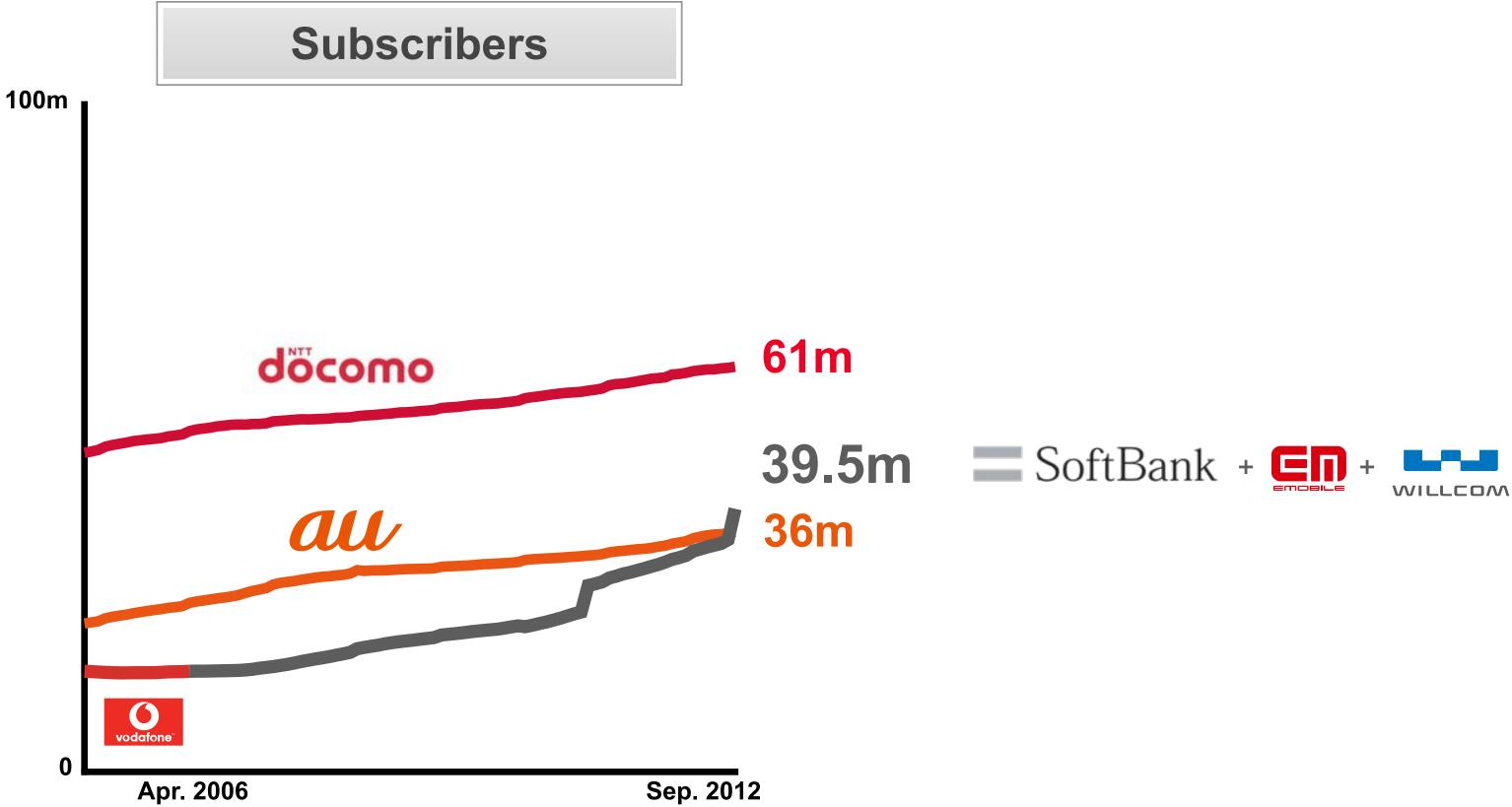




* Pro forma

*Revenue from January to June 2012 Created by SOFTBANK CORP. based on respective companies' publicly available information. Refer to Page 4 for SoftBank data

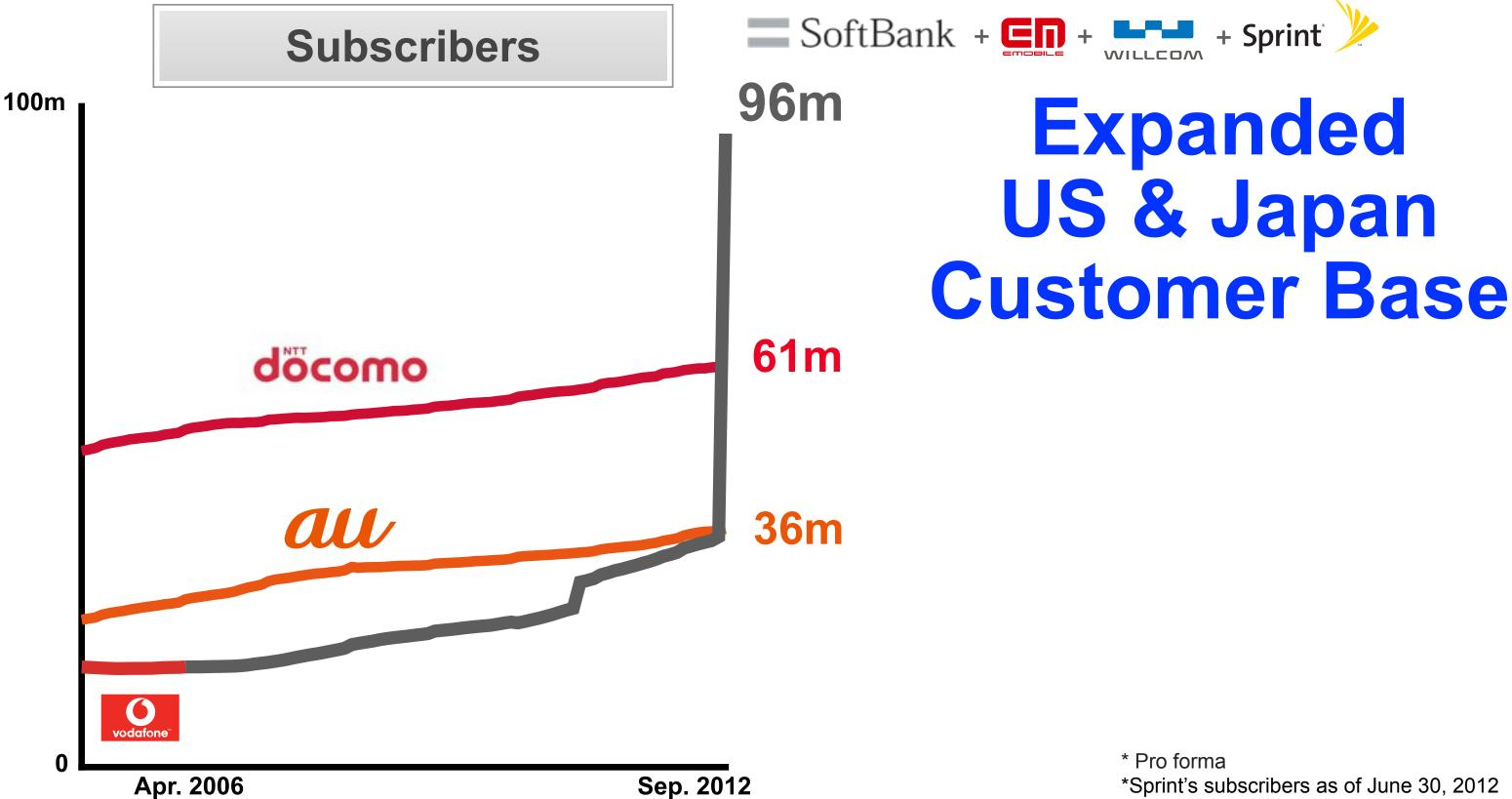






Refer to Page 4 for SoftBank data



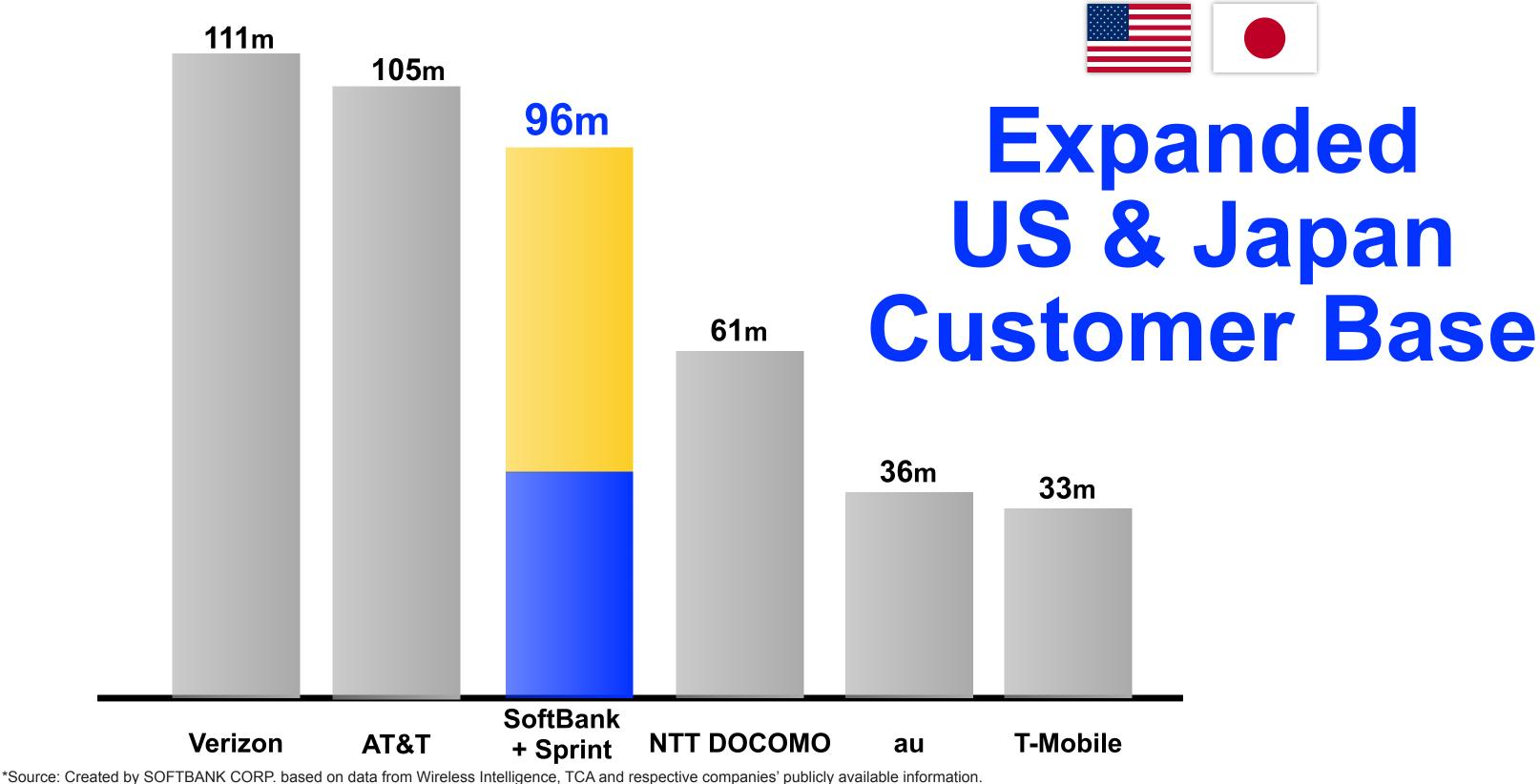




*Sprint's subscribers as of June 30, 2012 Refer to Page 4 for SoftBank data



Subscribers



Refer to Page 4 for SoftBank data. Data for US: End of June 2012, Data for Japan: End of September 2012 * Pro forma





Summary

- 1) Global No.3 Mobile Operator (Revenue)
- 2) Compelling US Market Opportunity
- 3) Complementary Smartphone and LTE Strategies
- 4) Enhanced Sprint Financial Strength & Competitiveness
- 5) SoftBank's Proven Turnaround & Debt Repayment Track Record
- 6) Significant Value to Both Companies' Shareholders



79

Message for Customers in the US and Japan Cutting-edge Smartphones Advanced Network Enhanced Competitiveness



Lifestyle Innovation through Mobile Internet





SoftBank+Sprint[®]



Cautionary Statement

This document includes "forward-looking statements" within the meaning of the securities laws. The words "may," "could," "should," "estimate," "project," "forecast," intend," "expect," "anticipate," "believe," "target," "plan," "providing guidance" and similar expressions are intended to identify information that is not historical in nature.

This document contains forward-looking statements relating to the proposed transaction between Sprint Nextel Corporation ("Sprint") and SOFTBANK CORP. ("SOFTBANK") and its group companies, including Starburst II, Inc. ("Starburst II") pursuant to a merger agreement and bond purchase agreement. All statements, other than historical facts, including, but not limited to, statements regarding the expected timing of the closing of the transaction; the ability of the parties to complete the transaction considering the various closing conditions; the expected benefits of the transaction such as improved operations, enhanced revenues and cash flow, growth potential, market profile and financial strength; the competitive ability and position of SOFTBANK or Sprint; and any assumptions underlying any of the foregoing, are forward-looking statements. Such statements are based upon current plans, estimates and expectations that are subject to risks, uncertainties and assumptions. The inclusion of such statements should not be regarded as a representation that such plans, estimates or expectations include, among others, that (1) one or more closing conditions to the transaction may not be satisfied or waived, on a timely basis or otherwise, including that a governmental entity may prohibit, delay or refuse to grant approval for the consummation of the transaction or that the required approval by Sprint stockholders may not be obtained; (2) there may be a material adverse change of SOFTBANK or Sprint, or the respective businesses of SOFTBANK or Sprint may suffer as a result of uncertainty surrounding the transaction; (3) the transaction may involve unexpected costs, liabilities or delays; (4) legal proceedings may be initiated related to the transaction; and (5) other risk factors as detailed from time to time in Sprint's and Starburst II's reports filed with the Securities and Exchange Commission ("SEC"), including Sprint's Annual Report on Form S-4, which are, (or will be, when filed) available on the SEC's web site (www.se

None of Sprint, SOFTBANK or Starburst II undertakes any obligation to update any forward-looking statement to reflect events or circumstances after the date on which the statement is made or to reflect the occurrence of unanticipated events. Readers are cautioned not to place undue reliance on any of these forward-looking statements.

Additional Information and Where to Find It

In connection with the proposed strategic combination, Starburst II plans to file with the SEC a Registration Statement on Form S-4 that will include a proxy statement of Sprint, and that also will constitute a prospectus of Starburst II. Sprint will mail the proxy statement/prospectus to its stockholders. INVESTORS ARE URGED TO READ THE PROXY STATEMENT/PROSPECTUS WHEN IT BECOMES AVAILABLE BECAUSE IT WILL CONTAIN IMPORTANT INFORMATION. The proxy statement/prospectus, as well as other filings containing information about Sprint and Starburst II will be available, free of charge, from the SEC's web site (www.sec.gov). Sprint's SEC filings in connection with the transaction also may be obtained, free of charge, from Sprint's web site (www.sprint.com) under the tab "About Us – Investors" and then under the heading "Documents and Filings – SEC Filings," or by directing a request to Sprint, 6200 Sprint Parkway, Overland Park, Kansas 66251, Attention: Shareholder Relations or (913) 794-1091. Starburst II's SEC filings in connection with the transaction (when filed) also may be obtained, free of charge, by directing a request to SOFTBANK, 1-9-1 Higashi-Shimbashi, Minato-ku, Tokyo 105-7303, Japan; telephone: +81.3.6889.2290; e-mail: ir@softbank.co.jp

Participants in the Merger Solicitation

The respective directors, executive officers and employees of Sprint, SOFTBANK, Starburst II and other persons may be deemed to be participants in the solicitation of proxies in respect of the transaction. Information regarding Sprint's directors and executive officers is available in its Annual Report on Form 10-K for the year ended December 31, 2011. Other information regarding the interests of such individuals as well as information regarding SOFTBANK's and Starburst II's directors and executive officers will be available in the proxy statement/prospectus when it becomes available. These documents can be obtained free of charge from the sources indicated above. This communication shall not constitute an offer to sell or the solicitation of an offer to buy any securities, nor shall there be any sale of securities in any jurisdiction in which such offer, solicitation or sale would be unlawful prior to registration or qualification under the securities laws of any such jurisdiction. No offer of securities shall be made except by means of a prospectus meeting the requirements of Section 10 of the Securities Act of 1933, as amended.





Soliciting Material Pursuant to 14a-12

Cautionary Statement Regarding Forward Looking Statements

This document includes "forward-looking statements" within the meaning of the securities laws. The words "may," "could," "should," "estimate," "project," "forecast," intend," "expect," "anticipate," "believe," "target," "plan," "providing guidance" and similar expressions are intended to identify information that is not historical in nature.

This document contains forward-looking statements relating to the proposed transaction between Sprint Nextel Corporation ("Sprint") and SOFTBANK CORP. ("SoftBank") and its group companies, including Starburst II, Inc. ("Starburst II") pursuant to a merger agreement and bond purchase agreement. All statements, other than historical facts, including, but not limited to, statements regarding the expected timing of the closing of the transaction; the ability of the parties to complete the transaction considering the various closing conditions; the expected benefits of the transaction such as improved operations, enhanced revenues and cash flow, growth potential, market profile and financial strength; the competitive ability and position of or Sprint; and any assumptions underlying any of the foregoing, are forward-looking statements. Such statements are based upon current plans, estimates and expected to risks, uncertainties and assumptions. The inclusion of such statements should not be regarded as a representation that such plans, estimates or expectations will be achieved. You should not place undue reliance on such statements. Important factors that could cause actual results to differ materially from such plans, estimates or expectations include, among others, that (1) one or more closing conditions to the transaction may not be satisfied or waived, on a timely basis or otherwise, including that a governmental entity may prohibit, delay or refuse to grant approval for the consummation of the transaction or that the required approval by Sprint stockholders may not be obtained; (2) there may be a material adverse change of SOFTBANK or Sprint, or the respective businesses of SoftBank or Sprint may suffer as a result of uncertainty surrounding the transaction; (3) the transaction may involve unexpected costs, liabilities or delays; (4) legal proceedings may be initiated related to the transaction; and (5) other risk factors as detailed from time to time in Sprint's and Starburst II's reports filed with the Securit

None of Sprint, SoftBank or Starburst II undertakes any obligation to update any forward-looking statement to reflect events or circumstances after the date on which the statement is made or to reflect the occurrence of unanticipated events. Readers are cautioned not to place undue reliance on any of these forward-looking statements.

Additional Information and Where to Find It

In connection with the proposed strategic combination, Starburst II plans to file with the SEC a Registration Statement on Form S-4 that will include a proxy statement of Sprint, and that also will constitute a prospectus of Starburst II. Sprint will mail the proxy statement/prospectus to its stockholders. INVESTORS ARE URGED TO READ THE PROXY STATEMENT/PROSPECTUS WHEN IT BECOMES AVAILABLE BECAUSE IT WILL CONTAIN IMPORTANT INFORMATION. The proxy statement/prospectus, as well as other filings containing information about Sprint and Starburst II will be available, free of charge, from the SEC's web site (www.sec.gov). Sprint's SEC filings in connection with the transaction also may be obtained, free of charge, from Sprint's web site (www.Sprint.com) under the tab "About Us – Investors" and then under the heading "Documents and Filings – SEC Filings," or by directing a request to Sprint, 6200 Sprint Parkway, Overland Park, Kansas 66251, Attention: Shareholder Relations or (913) 794-1091. Starburst II's SEC filings in connection with the transaction (when filed) also may be obtained, free of charge, by directing a request to SoftBank, 1-9-1 Higashi-Shimbashi, Minato-ku, Tokyo 105-7303, Japan; telephone: +81.3.6889.2290; e-mail: ir@softbank.co.jp

Participants in the Merger Solicitation

The respective directors, executive officers and employees of Sprint, SoftBank, Starburst II and other persons may be deemed to be participants in the solicitation of proxies in respect of the transaction. Information regarding Sprint's directors and executive officers is available in its Annual Report on Form 10-K for the year ended December 31, 2011. Other information regarding the interests of such individuals as well as information regarding SoftBank's and Starburst II's directors and executive officers will be available in the proxy statement/prospectus when it becomes available. These documents can be obtained free of charge from the sources indicated above. This communication shall not constitute an offer to sell or the solicitation of an offer to buy any securities, nor shall there be any sale of securities in any jurisdiction in which such offer, solicitation or sale would be unlawful prior to registration or qualification under the securities laws of any such jurisdiction. No offer of securities shall be made except by means of a prospectus meeting the requirements of Section 10 of the Securities Act of 1933, as amended.





Non-GAAP Financial Measures

Sprint Nextel provides financial measures determined in accordance with accounting principles generally accepted in the United States (GAAP) and adjusted GAAP (non-GAAP). The non-GAAP financial measures reflect industry conventions, or standard measures of liquidity, profitability or performance commonly used by the investment community for comparability purposes. These measurements should be considered in addition to, but not as a substitute for, financial information prepared in accordance with GAAP. We have defined below each of the non-GAAP measures we use, but these measures may not be synonymous to similar measurement terms used by other companies.

Sprint Nextel provides reconciliations of these non-GAAP measures in its financial reporting. Because Sprint Nextel does not predict special items that might occur in the future, and our forecasts are developed at a level of detail different than that used to prepare GAAP-based financial measures, Sprint Nextel does not provide reconciliations to GAAP of its forward-looking financial measures.

The measures used in this presentation include the following:

OIBDA is operating income/(loss) before depreciation and amortization. Adjusted OIBDA is OIBDA excluding severance, exit costs, and other special items. Adjusted OIBDA Margin represents Adjusted OIBDA divided by non-equipment net operating revenues for Wireless and Adjusted OIBDA divided by net operating revenues for Wireline. We believe that Adjusted OIBDA and Adjusted OIBDA Margin provide useful information to investors because they are an indicator of the strength and performance of our ongoing business operations, including our ability to fund discretionary spending such as capital expenditures, spectrum acquisitions and other investments and our ability to incur and service debt. While depreciation and amortization are considered operating costs under GAAP, these expenses primarily represent non-cash current period costs associated with the use of long-lived tangible and definitelived intangible assets. Adjusted OIBDA and Adjusted OIBDA Margin are calculations commonly used as a basis for investors, analysts and credit rating agencies to evaluate and compare the periodic and future operating performance and value of companies within the telecommunications industry.

This presentation may contain certain "non-GAAP" financial measures. SOFTBANK CORP. ("SoftBank") uses certain non-GAAP performance measures and ratios in managing its business. Non-GAAP financial information should be viewed in addition to, and not as an alternative for, the reported operating results or cash flow from operations or any other measures of performance prepared in accordance with generally accepted accounting principles in Japan. In addition, the presentation of these measures may not be comparable to similarly titled measures other companies may use.

