



Management Integration between SOFTBANK CORP. and eAccess Ltd.

October 1, 2012

Masayoshi Son Chairman & CEO, SOFTBANK CORP. The distribution of this presentation and the offer and sale of securities which may be referred to herein may be restricted by law in certain jurisdictions. This presentation does not constitute an offer to sell securities or the solicitation of an offer to buy securities in any jurisdiction to any person to whom it is unlawful to make such offer or solicitation in such jurisdiction.

This presentation may contain certain "non-GAAP" financial measures. SOFTBANK CORP. ("SoftBank") uses certain non-GAAP performance measures and ratios in managing its business. Non-GAAP financial information should be viewed in addition to, and not as an alternative for, the reported operating results or cash flow from operations or any other measures of performance prepared in accordance with generally accepted accounting principles in Japan. In addition, the presentation of these measures may not be comparable to similarly titled measures other companies may use.

Registration under the U.S. Securities Act of 1933

SoftBank may file a registration statement on Form F-4 ("Form F-4") with the U.S. Securities and Exchange Commission ("SEC") in connection with the proposed share exchange between SoftBank and eAccess Ltd. (the "Share Exchange"). The Form F-4 for the Share Exchange, if filed, will contain a prospectus and other documents. If a Form F-4 is filed and declared effective, the prospectus contained in the Form F-4 will be mailed to U.S. shareholders of the subject company (eAccess Ltd.) prior to the shareholders' meeting at which the relevant proposed share exchange will be voted upon. The Form F-4 and prospectus, if filed, will contain important information about the subject company and SoftBank, the Share Exchange and related matters. U.S. shareholders of the subject company are urged to read the Form F-4, the prospectus and other documents that may be filed with the SEC in connection with the Share Exchange carefully before they make any decision at the shareholders' meeting with respect to the Share Exchange. Any documents filed with the SEC in connection with the share exchange will be made available when filed, free of charge, on the SEC's web site at www.sec.gov. In addition, the documents filed with the SEC in connection with the share exchange will be made available to shareholders upon request, free of charge, by calling, writing or e-mailing Softbank at: 81.3.6889.2290, 1-9-1 Higashi-Shimbashi, Minato-ku, Tokyo 105-7303, Japan, or ir@softbank.co.jp.

Forward-Looking Statements

This presentation includes forward-looking statements (within the meaning of Section 27A of the U.S. Securities Act of 1933 and Section 21E of the U.S. Securities Exchange Act of 1934) about SoftBank and its group companies (the "SoftBank Group"). To the extent that statements in this presentation do not relate to historical or current facts, they constitute forward-looking statements. These forward-looking statements are based on the current assumptions and beliefs of the SoftBank Group in light of the information currently available to it, and involve known and unknown risks, uncertainties and other factors. Such risks, uncertainties and other factors may cause the SoftBank Group's actual results, performance, achievements or financial position to be materially different from any future results, performance, achievements or financial position expressed or implied by these forward-looking statements. SoftBank undertakes no obligation to publicly update any forward-looking statements after the date of this presentation.

12 Years Ago

From 2000 Development of the ADSL Market





2005 Approval for Mobile Communications Business License



BB Mobile Corp.



EMOBILE

2007 Strategic Partnership for Acquisition of a 2.5GHz License



2009

Collaboration on Mobile Data Communications





Information Revolution

- Happiness for everyone



A New and More Efficient Broadband Life for All.

October 1, 2012

October 1, 2012

Announcement on Management Integration







Promise to Customers

We Will Provide the Best Mobile Broadband Service.

LTE Comparison



au

-) -	GHz
-------	-----

Frequency

2.1GHz

10 MHz

Max. bandwidth

10 MHz

75Mbps

LTE max. speed

75Mbps

91%

LTE for iPhone5 population coverage (Mar. 2013)

Not disclosed*

10,673

(As of Aug. 18, 2012)

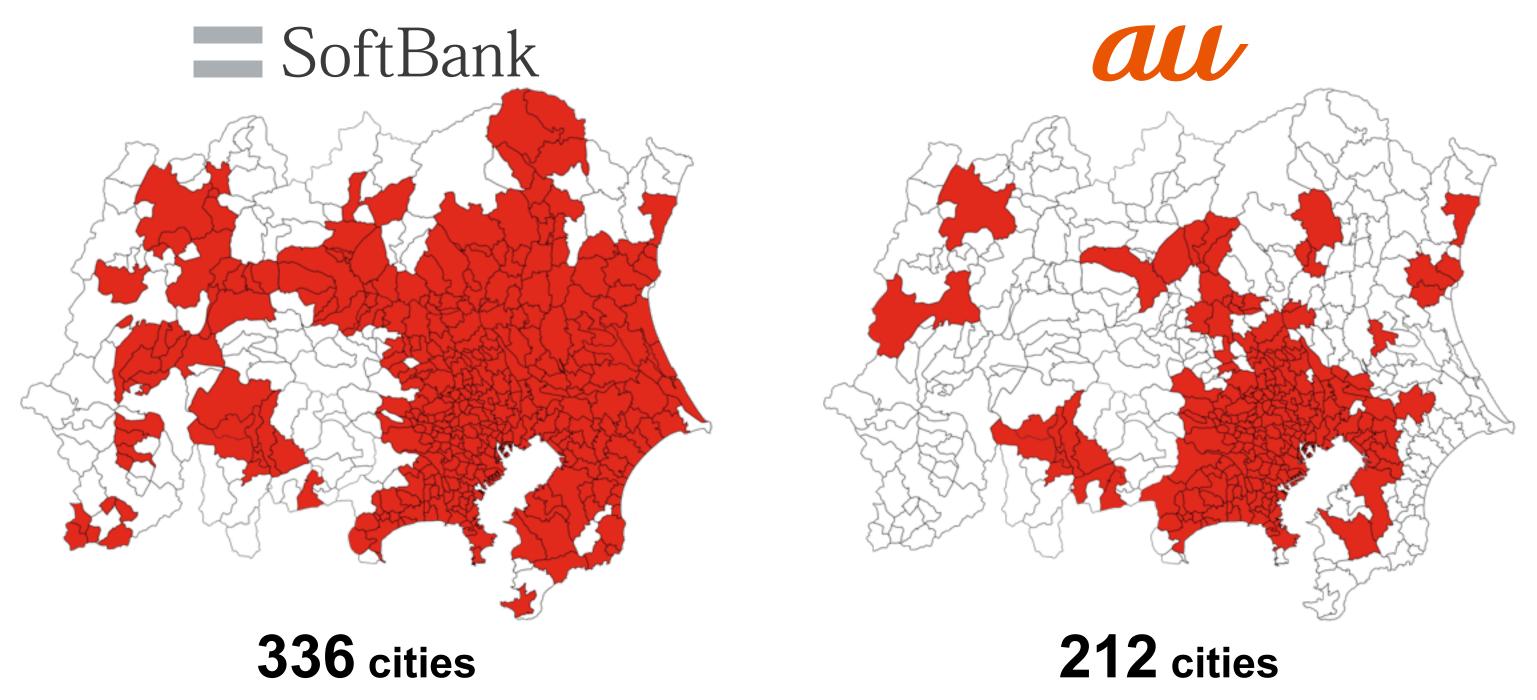
No. of licensed LTE base stations (2.1GHz)

4,516 (as of Aug. 18, 2012)

*Including 800 MHz LTE actual population coverage ratio: 96%

LTE Coverage Area (Kanto, Koshin)

(scheduled to be available in Oct. 2012)

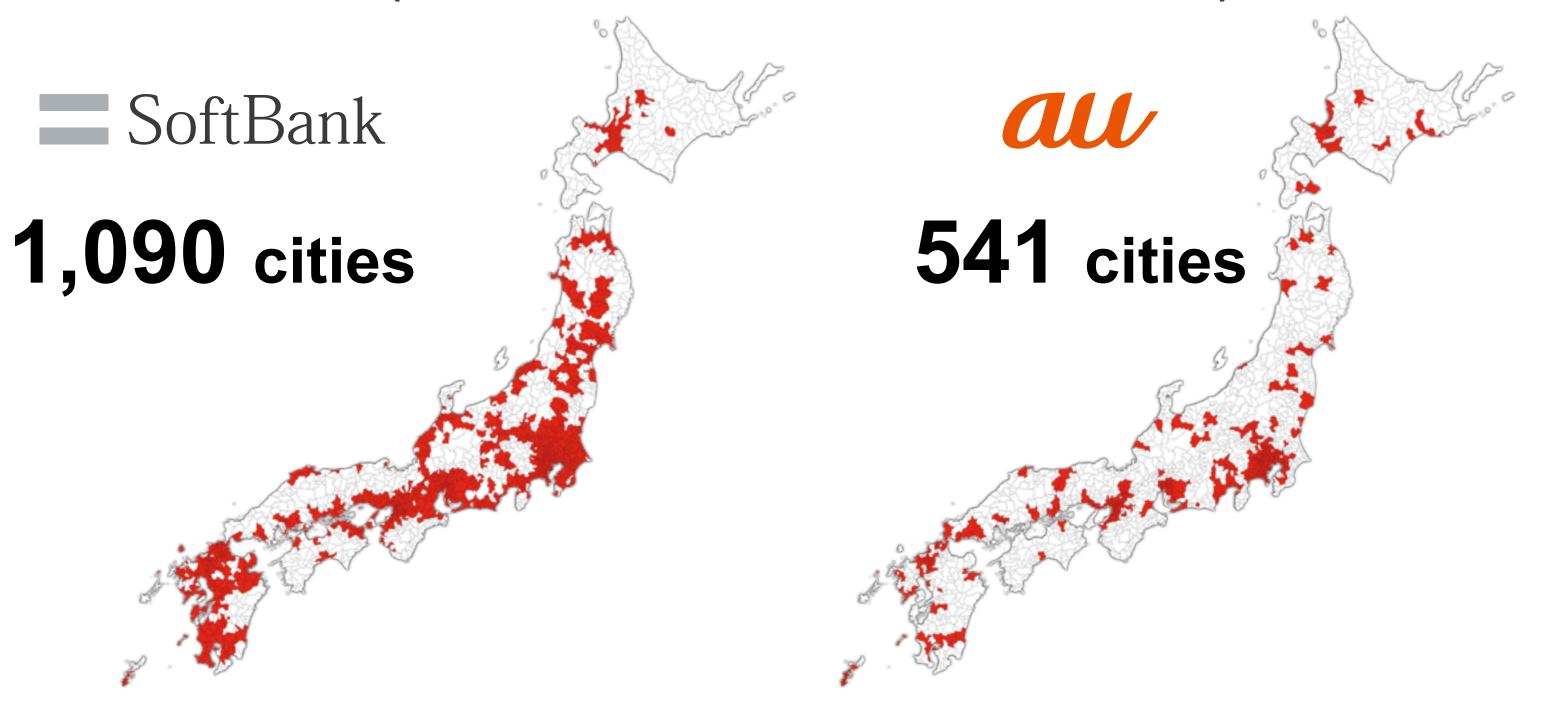


Source: Minna no iPhone portal Meet i (Sep. 27, 2012)

*Includes areas which cover only a portion. *The coverage area of SOFTBANK is 2.1GHz. 14

LTE Coverage Area (nationwide)

(scheduled to be available in Oct. 2012)



Source: Minna no iPhone portal Meet i (Sep. 27, 2012) *Includes areas which cover only a portion. *2.1GHz for SOFTBANK.



Global Band Available for iPhone 5 LTE



Number of LTE Base Stations Available for iPhone 5



2.1 GHz

20,000





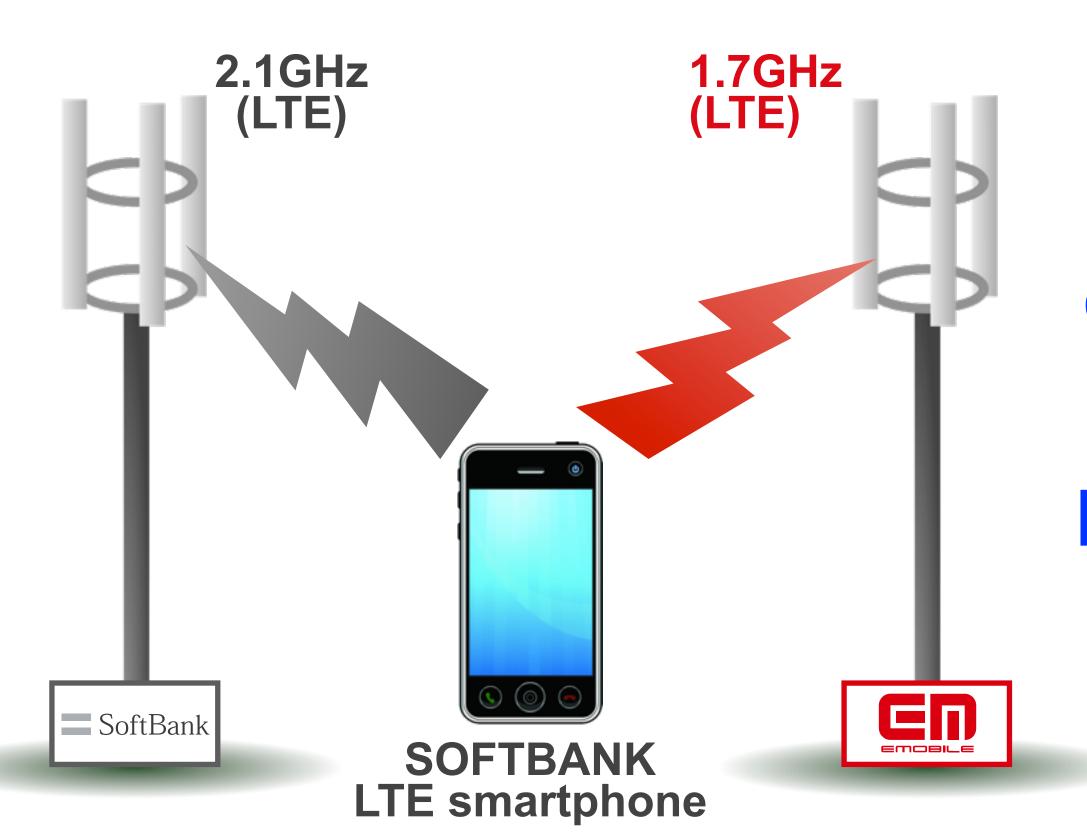


10,000




(March 2013, tentative)

Network Sharing



More comfortable with both companies' LTE network

Network Sharing



Broader coverage available for smartphone

LTE Frequency Available for iPhone 5

SoftBank







LTE Frequency Available for iPhone 5









Frequency Available for iPhone 5





Frequency	Communication method
2.1GHz	3G (HSPA+)
900мнz	3G (HSPA+)

Frequency	Communication method
2.1GHz	3G (EV-DO Multi Carrier)
800мнz	3G (EV-DO Multi Carrier)

2.1 _{GHz}	LTE (FDD)
1.7 _{GHz}	LTE (FDD)

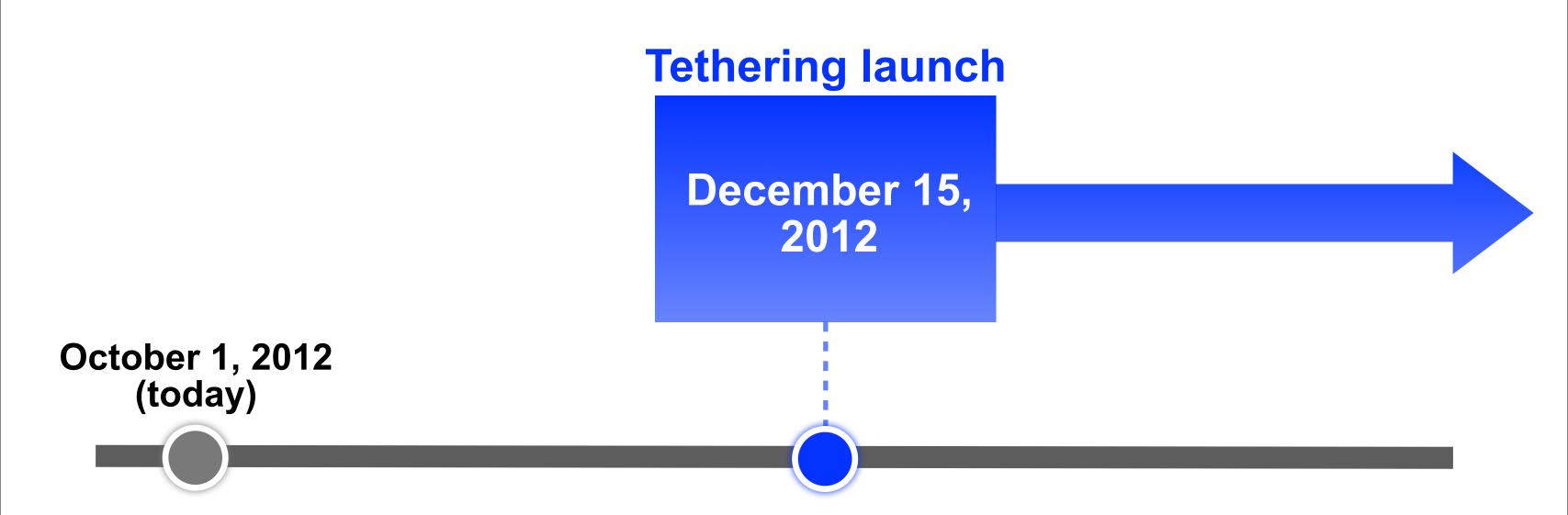
Z. IGHZ LIL (FDD)	2.1 _{GHz}	LTE (FDD)
-------------------	--------------------	-----------

Tethering

Tethering Launch Date



Accelerating Tethering Launch Date



iPhone 5 JPY 5,460/month for Flat-rate Data

Speed limit may start at 1.2GB/month

Speed limit may start at 1GB/3days

(same restriction applied by major operators in Japan)

Flat-rate Data Plan (iPhone 5)

	Unlimited Data Plan for 4G LTE	Flat-rate Data Plan for 4G LTE
Flat-rate Data (monthly)	JPY 5,460 ^{*1}	JPY 5,460
Tethering	Available	Not available
Tethering Option (monthly)	0 Yen *2	_
Data Volume	Up to 7GB/month*3	Unlimited
Speed Limit	When exceeding 1GB/3days (same restriction applied by major operators)	When exceeding 1GB/3days (same restriction applied by major operators)

^{*1} Only for 2 years after the launch of tethering service. JPY 5,985 from the 3rd year.

^{*2} Only for 2 years after the launch of tethering service. JPY 525 from the 3rd year.

^{*3} Only for 2 years after the launch of tethering service. Up to 7.5GB from the 3rd year.

More Comfortable Mobile Broadband with LTE



Outline of Management Integration

Outline of Management Integration

Scheme

Stock Exchange

Evaluation

Common stock of eAccess Ltd. JPY 52,000/share

Schedule

Oct. 1, 2012 Execution of agreement

(Aim to make eAccess a wholly-owned subsidiary by the end of 2012)

Enterprise Value

Enterprise Value

JPY 722.0bn



JPY 360.0bn

Synergy to SOFTBANK (estimated)

(Present value of additional FCF) *1

JPY 365.1bn

Net interestbearing debt (End of June 2012)

Acquired Stock Value *4

JPY 184.9bn

JPY 180,2bn

JPY 136.0bn

JPY 226.0bn

Subscriber acquisition cost *2

Subscriber of mobile communications business: 4.20m × JPY 30k/subscription

Subscriber of ADSL business: 1.40m × JPY 7k/subscription

CAPEX etc.*3 (after depreciation)

Enterprise Value

- *1 Discount rate is 7.2%. Tax and interest are included.
- *2 Number of subscriber as of the end of August 2012. Used eAccess's FY2012 forecast for unit cost for acquisition.
- *3 Fixed asset as of the end of June 2012.
- *4 Calculated by 52,000 JPY/ share x 3,465,180, shares issued (as of end of June 2012)

Synergy Effect to SOFTBANK from Management Integration (estimated)

1. Customer Base Expansion

JPY 200.0bn

2. Network Sharing

JPY 110.0bn

3. Other Management Efficiencies JPY 50.0bn

Total JPY 360.0bn

1. Customer Base Expansion

(enhanced product competitiveness/churn reduction)



Provide Comfortable LTE






Expand Smartphone Coverage Area



1. Customer Base Expansion

(distribution channel)










































Expansion of Sales Opportunity

2. Network Sharing

(backbone: current)



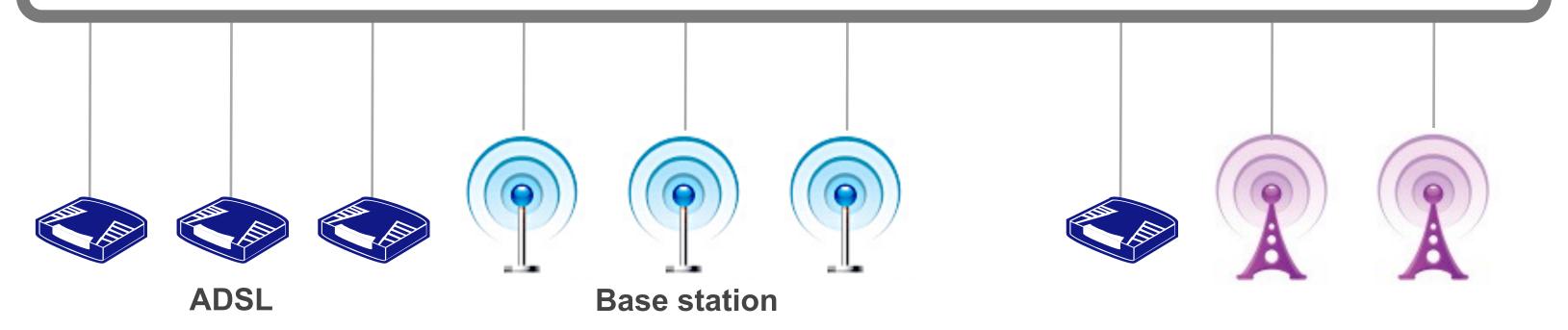


2. Network Sharing

(backbone: after management integration)

SOFTBANK Group Backbone

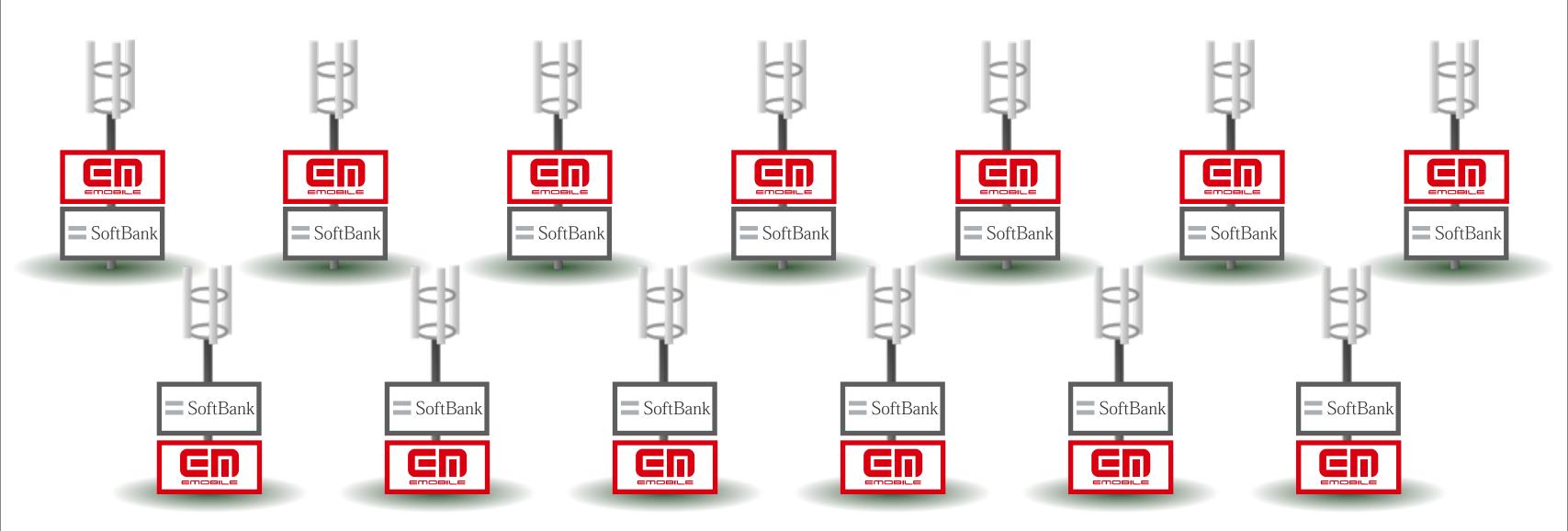
(4,000 GC)



Cost Reduction Through Backbone Sharing

2. Network Sharing

(base station infrastructure)



Efficient CAPEX Through Base Station Sharing

3. Other Management Efficiencies

Device Cost Reduction

Joint Development

Sales Efficiency Distribution Efficiency

Advertisement Collaboration

Offload to LTE

Offload to Wi-Fi

System Integration

Maintenance Cost Reduction Integration of Bases

Integration of CS Outsourced Operation

Administration Cost Reduction

Synergy Effect to SOFTBANK from Management Integration (estimated)

1. Customer Base Expansion

JPY 200.0bn

2. Network Sharing

JPY 110.0bn

3. Other Management Efficiencies JPY 50.0bn

Total JPY 360.0bn

Enterprise Value

JPY 722.0bn



JPY 360.0bn

Synergy to SOFTBANK (estimated)

(Present value of additional FCF) *1

JPY 365.1bn

Net interestbearing debt (End of June 2012)

Acquired Stock Value *4

JPY 184.9bn

JPY 180.2bn

JPY 136.0bn

JPY 226.0bn

Subscriber acquisition cost *2

Subscriber of mobile communications business: 4.20m × JPY 30k/subscription

Subscriber of ADSL business: 1.40m × JPY 7k/subscription

CAPEX etc.*3 (after depreciation)

Enterprise Value

- *1 Discount rate is 7.2%. Tax and interest are included.
- *2 Number of subscriber as of the end of August 2012. Used eAccess's FY2012 forecast for unit cost for acquisition.
- *3 Fixed asset as of the end of June 2012.
- *4 Calculated by 52,000 JPY/ share x 3,465,180, shares issued (as of end of June 2012)

4+3=2



Customer Base (current)

	Operator	Subscriber (End of August)	Market Share
1	NTT DOCOMO	60.63m	44.7%
2	au	35.89m	26.5%
3	SoftBank	34.91m	25.7%
4		4.20m	3.1%

Customer Base (after integration)

	Operator	Subscriber (End of August)	Market Share
1	NTT DOCOMO	60.63m	44.7%
2	au	35.89m	26.5%
	= SoftBank + Emiliary	39.11m	28.8%

Customer Base (after integration)

	Operator	Subscriber (End of August)	Market Share
1	NTT DOCOMO	60.63m	44.7%
2	= SoftBank +	39.11m	28.8%
3	au	35.89m	26.5%

Towards No.2 in the Industry

Cumulative Customer Base





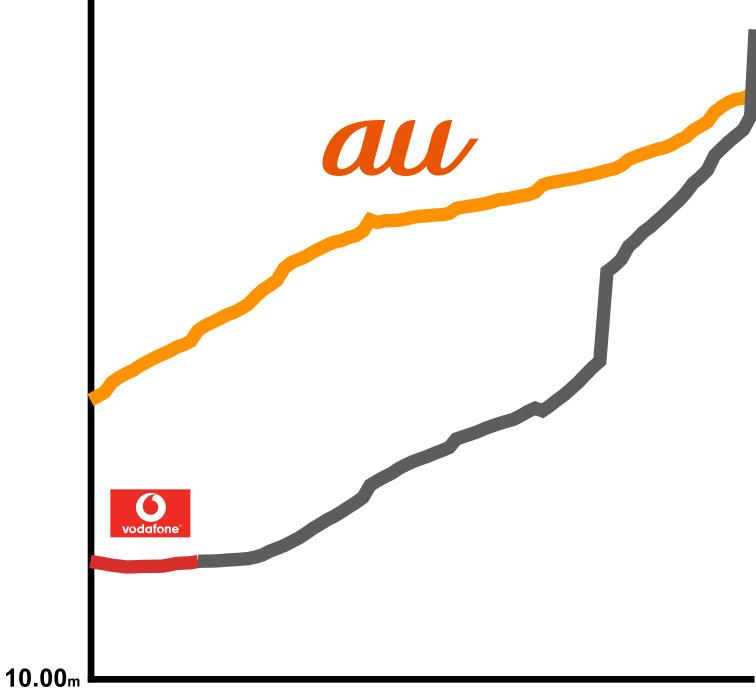


39.11m

35.89m

Surpassed





27.25 Million Lines as of October 2010

27.25 Million Lines as of October 2010

201X 40 Million Lines

27.25 Million Lines as of October 2010

201X 40 Million Lines

Aim to Achieve Within This Fiscal Year

	Operator	Mobile subscribers (end of August)	Operating income (FY2011)
1	NTT DOCOMO	60.63m	JPY 874.4bn
2	SoftBank <i>eaccess</i> Broadband services	39.11m	JPY 699.6bn
3	KDDI	35.89m	JPY 477.6bn

Towards No.2 in the Industry



SoftBank + Caccess Broadband services

Japan's Broadband Pioneer

SoftBank + Caccess Broadband services

Mobile Broadband



Towards Mobile Broadband No.1



